

Southern University and Agricultural & Mechanical College

FACT BOOK

2021 - 2022

Submitted by:

Office of Institutional Effectiveness (OIE)

P.O. Box 9653, Baton Rouge, LA 70813 Telephone: 225-771-4150



Southern University and Agricultural & Mechanical College



Fact Book 2021-2022

Office of Institutional Effectiveness (OIE)



TABLE OF CONTENTS

GENERAL INFORMATION

Introduction	1
Mission Statement	1
Vision	
Core Values	1
Accreditation	2
Board of Supervisor/Administration	4
Senior Leadership	5
Office of Institutional Effectiveness	6

ACADEMIC INFORMATION

Degree Programs and Majors by Undergraduate and Graduate Level	7
ACT Profile of First-Time Freshman	8
Cost-of-Attendance Budget	8

ENROLLMENT INFORMATION

Enrollment in Undergraduate Programs by College	
Enrollment in Graduate Programs by College	
Enrollment Demographics	
Full-Time Equivalent Enrollment (FTE)	
Enrollment by CIP Code, Degree Subject Area, Level and Classification	
Enrollment by Parish, Student Level and Race	
Map of Total Enrollment by Parish	
Enrollment by State of Origin, Gender, Student Level and Race	
Map of Total Enrollment by State	
International Student Enrollment by Country, Gender, Student Level, and Race	
International Student Information	

RETENTION AND GRADUATION INFORMATION

Full-Time First-Time-in-College Retention Rates by Program CIP and Major	27
Full-Time First-Time-in-College Retention Rates: 1st to 2nd Year	28
Full-Time First-Time-in-College 6-Year Graduation Rates	28
Distribution of Degrees Awarded by College	29
Number of Degrees Awarded by Level, Gender, and Residency	31

FACULTY INFORMATION

Full-Time and Part-Time Instructional Staff	32
---	----

STUDENT INFORMATION

APPENDIX

pendix A

Introduction

The Fact Book for Southern University and A&M College located in Baton Rouge, LA, is an annual publication that provides a ready source of information to answer frequently asked questions about the University and its operations. It contains a broad spectrum of information about the past and present, and its primary purposes are to promote organizational understanding and provide a basis for decision-making. Some of the information presented in this edition is taken from Louisiana Board of Regents Data Publications, as well as administrative reports produced by various University offices. The Office of Institutional Research and Assessment (IRA) would like to thank those offices for their valuable contributions. In an ona-going effort to provide timely information, IRA will continue to refine this document each year, and welcomes your comments and suggestions.

Mission Statement

The mission of Southern University and A&M College, an historically black, 1890 land grant institution, in Baton Rouge, Louisiana is to provide a student-focused teaching and learning environment that creates global leadership opportunities for a diverse student population where teaching, research, service, scholarly and creative expectations for students and faculty are achieved through the bachelor's, master's, and doctoral programs offered at the institution via different instructional modalities and via public service.

Vision

To provide access and opportunity to students and matriculate graduates who are equipped to excel in a 21st century, knowledgebased, global economy.

Core Values

Student Centered: Students are the focus of institutional priorities, resource decisions, and planning. As stewards of student needs, we are advocates for student access, success, completion, placement in the workforce and / or in graduate or professional programs.

Academic Excellence: Academic excellence is the provision of the highest quality educational and learning experiences made possible by academically and professionally qualified faculty and staff, opportunities for contextual learning, state-of-the-art facilities, safe and aesthetically pleasing surroundings, and resources necessary to support teaching and learning.

Access: Access fosters the opportunity and possibility for anyone associated with Southern University and A&M College to acquire a quality educational experience at an affordable price.

Integrity: Integrity involves honesty and fairness, consistency in instruction, ethics of scholarship, freedom of inquiry, and open and truthful engagement with the community through effective communication, policies and practices.

Research and Scholarship: Southern University and A&M College serves as an incubator and champion for both basic and applied research as well as entrepreneurial endeavors that produce knowledge of intrinsic and practical value. With an emphasis on partnerships, research and service projects, the university employs emerging technology to prepare students to contribute to the well-being of all communities.

Innovation: Innovation is the creative and deliberate application of teaching, research, scholarship and service for the development of products and services that provide added value to Louisiana and beyond.

Diversity: Differences in views, interpretations and reactions derived from diversity are important. Diversity enriches a learning environment focused on preparing individuals to live and work in a global society.

Community: Southern University and A&M College is a community of faculty staff, students and alumni that share a common identity and purpose that engages with the university's external community through diverse services and programs. Our global community continues to demonstrate unequivocal support of our institutional mission.

ACCREDITATION

Southern University and A&M College is accredited by the Southern Association of Colleges and Schools Commission on Colleges to award baccalaureate, master's, doctoral, and professional degrees. Contact the *Commission on Colleges at 1866 Southern Lane, Decatur, Georgia 30033-4097, or call 404-679-4500* for questions about the accreditation of Southern University. Additionally, Southern University offer a number of programs that are accredited and/or approved through state or national agencies. Agencies/accrediting bodies are listed in the table below.

CIP Code	Degree Abbreviation	IK	Degree Subject Area	Regents Approval	Regents Policy	Current Status	Agency Code
010000	BS	1	Agricultural Sciences	1996/12	NA	NA	NA
030508	BS	1	Urban Forestry	1992/10	Mandated	Applied For	08
030508	MS	1	Urban Forestry	1998/03	NA	NA	NA
030508	PHD	1	Urban Forestry	2005/03	NA	NA	NA
090102	BA	1	Mass Communications	1996/12	Recommended	Approved	14
110701	BS	3	Computer Science	1971/04	Mandated	Approved	07
110701	MS	1	Computer Science	1983/06	NA	NA	NA
130401	M ED	1	Educational Leadership	2006/05	Mandated	Approved	31
131202	BS	3	Elementary Education Gr 1-5	2003/03	Mandated	Approved	31
131202	BS	4	Elem Ed & Spec Ed M/Mod Gr 1-5	2010/06	Mandated	Approved	31
131202	PBC	1	Elementary Education Gr 1-5	2013/05	Mandated	Approved	31
131202	MAT	5	Elementary Ed (Gr 1-5)	2016/04	Mandated	Approved	31
131203	BS	4	Mid Sch Ed & Spec Ed M/Mod Gr 4-8	2010/06	Mandated	Approved	31
131399	PHD	1	Science and Mathematics Education	1998/08	Mandated	Approved	31
140101	ME	1	Engineering	2001/09	Optional	Not Sought	07
140801	BSCE	1	Civil Engineering		Mandated	Approved	07
141001	BSEE	1	Electrical Engineering		Mandated	Approved	07
141901	BSME	1	Mechanical Engineering		Mandated	Approved	07
150303	BS	1	Electronics Engineering Technology		Mandated	Approved	07
190101	BS	1	Family and Consumer Sciences	1996/12	Recommended	Approved	11
220101	JD	1	General Law		Mandated	Approved	16
230101	BA	1	English		NA	NA	NA
260101	BS	1	Biology		NA	NA	NA
260101	MS	1	Biology	1994/04	NA	NA	NA
261006	PHD	1	Environmental Toxicology	1999/12	NA	NA	NA
270199	BS	1	Mathematics and Physics	2012/09	NA	NA	NA
270199	MS	1	Mathematics and Physics	2012/09	NA	NA	NA
309999	BIS	1	Interdisciplinary Studies	2012/08	NA	NA	NA
400501	BS	1	Chemistry		Recommended	Approved	04
420101	BS	1	Psychology		NA	NA	NA
422803	MA	2	Clinical Mental Health Counseling	1994/04	Recommended	Approved	59
430104	BS	1	Criminal Justice	1997/08	NA	NA	NA
430104	MS	2	Criminal Justice	2004/08	NA	NA	NA
440401	MPA	1	Public Administration	1983/06	Recommended	Approved	19
440501	PHD	1	Public Policy	1996/08	NA	NA	NA
440701	BS	1	Social Work	1990/00	Mandated	Approved	29
450101	MA	1	Social Sciences	1994/04	NA	NA	NA
451001	BA	1	Political Science	1777/04	NA	NA	NA
451101	BS	1	Sociology		NA	NA	NA
500903	BM	3	Music	2013/05	Recommended	Applied For	21
510204	BM	1	Speech Pathology and Audiology	2015/05	NA	NA	NA
510204	MS	1	Speech-Language Pathology	2007/06	Mandated	Approved	30
510204	BS	1	Therapeutic Rec. & Leisure Studies	1994/04		**	
512309	GC	1	1	2017/9	NA	NA	NA
			Therapeutic Recreation		NA	NA	NA
512310	BS	1	Rehabilitation Services	1994/04	NA Mandatad	NA	NA 28
512310	MS	1	Clinical Rehabilitation Counseling	1983/06	Mandated	Approved	28
513801	BSN	1	Nursing	1985/06	Mandated	Approved	22

Nationally or Regionally Accredited, Approved, or Recognized Programs

Nationally or Regionally Accredited, Approved, or Recognized Programs (Cont.)

CIP Code	Degree Abbreviation	IK	Degree Subject Area	Regents Approval	Regents Policy	Current Status	Agency Code
513805	MSN	1	Family Nurse	1989/05	Mandated	Approved	2A
513808	PHD	1	Nursing	2000/06	NA	NA	NA
513818	DNP	1	Nursing Practice	2011/12	Mandated	Approved	2A
520201	BS	1	Business Management		Mandated	Approved	03
520201	MBA	1	Business Administration	2005/12	Mandated	Approved	03
520203	GC	1	Supply Chain Management	2017/9	NA	NA	NA
520301	BS	1	Accounting		Mandated	Approved	03
520801	BS	1	Finance	2002/05	Mandated	Approved	03
520901	BS	1	Hospitality & Food Indus Leadership	2020/02	NA	NA	NA
521401	BS	1	Marketing		Mandated	Approved	03
540101	BA	1	History		NA	NA	NA

Source: Louisiana Board of Regents, Inventory of Degree and Certificate Programs, Program Accreditation Report, Fall 2021. Note: Please see Appendix A for Agency Names.

Southern University Board of Supervisors - 2021-2022

Congressional District 1

Mr. John L. Barthelemy Mrs. Arlanda Williams

<u>Congressional District 4</u> Mr. Richard T. Hilliard. Mr. Sam Gilliam

Secretary of the Board Dr. Ray L. Belton, President/Chancellor Congressional District 2 Dr. Leroy Davis Atty. Edwin M. Shorty Jr., Chairman

> Congressional District 5 Mrs. Ann A. Smith Mr. Myron K. Lawson

<u>At-Large</u> Ms. Christy O. Reeves Atty. Lee "Jody" Amedee Dr. Leon R. Tarver II Congressional District 3 Mr. Raymond M. Fondel, Jr.

Rev. Samuel C. Tolbert Jr.

Congressional District 6 Rani G. Whitfield, M.D. Atty. Domoine D. Rutledge

<u>Student Member</u> Mr. Kevin Taylor-Jarrell II

Southern University System Administration

Ray L. Belton, Ph.D.	President/Chancellor
Katara Williams, Ph.D	Chief of Staff
Bijoy K. Sahoo, Ph.D	Executive Vice Chancellor and Provost
Vladimir Appeaning, Ph.D	VP of Strategic Planning, Policy & Institutional Effectiveness
Jacqueline G. Preastly, Ed.D.	Vice Chancellor for Enrollment Management & Student Success
F. Carl Walton, Ph.D.	Vice Chancellor for Student Affairs
Flandus McClinton	
Robyn Merrick, Ph.D.	Vice President for External Affairs
Gabriel Fagbeyiro, Ph.D	AVP for Information Technology & Chief Information Officer
Tracie Woods	Associate Vice President for Human Resources
Toni Manogin, Ph.D.	AVP for Strategic Planning, Policy and Institutional Effectiveness
Tracy Barley	Associate Vice President Online and Distance Education
Corinne Blache	
Brian Adams	Executive Director Internal Auditor
Derrick Warren	Director of Alumni Affairs
Janene Tate	Director of Communications
Vivian Kerr	Director of Southern University Museum of Arts
Kenneth Dawson	System Director of Facilities Planning

Senior Leadership 2021-2022

Ray L. Belton, Ph.D.	President-Chancellor
Bijoy K. Sahoo, Ph.D	Executive Vice Chancellor and Provost
Vladimir Appeaning, Ph.D.	VC for Academic Compliance
Jacqueline G. Preastly, Ed.D	Vice Chancellor for Enrollment Management & Student Success
Michael Stubblefield, Ph.D.	Vice Chancellor for Research and Strategic Initiatives
Benjamin Pugh	
Monica Mealie	Associate Vice Chancellor, Office of the Comptroller
Jacqueline G. Preastly, Ed.D	Vice Chancellor for Enrollment Management & Student Success
Gabriel Fagbeyiro, Ph.D.	Chief Information Officer
Michael C. Taylor, MSB	AVC for Enrollment Management & Student Success
	Director of Athletics
Dianna Gilbert-Depron	Registrar
	AVC for Academic Compliance
Zackeus Johnson, Ph.D	Assistant VC for Academic Affairs (Student Success)
Joycelyn Harrison, Ph.D.	Assistant VC for Academic Affairs (Faculty Development)

Academic Deans

Donald Andrews, Ph.D.	Dean, College of Business
Karen Crosby	
Barbara Carpenter, Ph.D.	Dean, International Education
Ashagre Yigletu, Ph.D	Dean, Graduate School
Patrick Carriere, Ph.D.	Dean, College of Sciences and Engineering
Orlando F. McMeans, Ph.D	Chancellor-Dean, College of Agriculture, Family and Consumer Sciences
Cynthia Bryant, Ph.D	Dean, College of Humanities and Interdisciplinary Studies
Dawn Kight	
Sandra Brown, Ph.D	Dean, College of Nursing and Allied Health
Damien Ejigiri, Ph.D	Dean, Nelson Mandela College of Government and Social Sciences

Associate Deans/Directors/Program Leaders

Renita W. Marshall, DVM, MS VC for Academics & Assoc. Dean, College of Agriculture, Family and Consumer Sciences
David Marshall, Jr., LTC Professor of Military Science/Army ROTC
Brien W. Dickson, CAPT Professor/Program Leader, Naval Science/Navy ROTC
Barbara Carpenter, Ph.DDirector, Continuing Education and Center for Service Learning
Camacia Smith-Ross, Ph.D Executive Director, Pre-College and Outreach Programs
Derrick Warren, Ph.D Interim Associate Dean, College of Business
Irma Cobb, Ph.DAssociate Dean, College of Humanities and Interdisciplinary Studies
Patrick Mensah, Ph.D Associate Dean of Research and Graduate Programs, College of Sciences and Engineering
Rachel Vincent-Finley, Ph.DAssociate Dean of Academic Affairs, College of Sciences and Engineering
VerJanis Peoples, Ph.DDirector, School of Education
Herman BristerDirector, Southern University Laboratory School
Oswald D'Auvergne, Ph.D

Office of Institutional Effectiveness (OIE)

Dr. Vladimir Appeaning Vice President, Office of Strategic Planning, Policy, and Institutional Effectiveness AND Vice Chancellor for Academic Compliance	appeaning@sus.edu
Dr. Toni Manogin Associate Vice President, Office of Strategic Planning, Policy, and Institutional Effectiveness AND Associate Vice Chancellor for Academic Compliance	<u>toni_manogin@sus.edu</u>
Srinivas Reddy Gavini	reddy_gavini@subr.edu
Director of OIE	225-771-2277
Lucretia Jenkins	lucretia_jenkins@subr.edu
Assistant Director of OIE	225-771-6268
Dr. Berdikul Qushim	berdikul_qushim@subr.edu
Senior Planning and Evaluation Analyst	225-771-2281
Marjorie Washington	marjorie_washington@sus.edu
Senior Data Base Analyst	225-771-5775
Mrs. Chrisena Williams-Brown	chrisena.williams@sus.edu

Mrs. Chrisena Williams-Brown Associate Director of Planning and Assessment

Dr. Christopher M. Ruffin Research and Data Analyst christopher.ruffin@sus.edu 225-771-2370

225-771-2274

The Fact Book is available on the Office of Institutional Effectiveness website. <u>http://www.subr.edu/OIE</u>

Office of Institutional Effectiveness (OIE) 211 Augustus C. Blanks Hall P.O. Box 9653 Baton Rouge, LA 70813 Telephone: 225-771-4150

Academic Information

Degree Programs and Majors by Undergraduate and Graduate Level

College of Business

Bachelor of Science in Accounting Bachelor of Science in Finance Bachelor of Science in Business Management Bachelor of Science in Marketing Master of Business Administration Graduate Certificate in Supply Chain Management**

College of Humanities & Interdisciplinary Studies

Bachelor of Science in Elementary & Special Education Grades 1-5 Bachelor of Science in Middle School & Special Education Grades 4-8 Bachelor of Arts in English* Bachelor of Arts in History* Bachelor of Arts in Mass Communications Bachelor of Music* Bachelor of Interdisciplinary Studies Master of Education in Educational Leadership Master of Arts in Teaching-Elementary Education Grades 1-5

College of Agriculture, Family & Consumer Sciences

Bachelor of Science in Agricultural Sciences Bachelor of Science in Family and Consumer Sciences Bachelor of Science in Urban Forestry Master of Science in Urban Forestry Doctor of Philosophy in Urban Forestry

College of Nursing and Allied Health

Master of Arts in Clinical Mental Health Counseling Bachelor of Science in Nursing Bachelor of Science in Rehabilitation Services Bachelor of Science in Therapeutic Recreation and Leisure Studies* Bachelor of Science of Speech Pathology and Audiology Master of Science in Family Nurse Master of Science in Rehabilitation Counseling Master of Science in Speech-Language Pathology Graduate Certificate in Therapeutic Recreation** Doctor of Philosophy in Nursing Doctor of Nursing Practice

Nelson Mandela College of Government and Social Sciences

Bachelor of Arts in Political Science Bachelor of Science in Criminal Justice Bachelor of Science Psychology Bachelor of Science in Social Work Bachelor of Science in Sociology Master of Public Administration Master of Science in Criminal Justice Master of Arts in Social Sciences Doctor of Philosophy in Public Policy

College of Sciences and Engineering

Bachelor of Science in Biology* Bachelor of Science in Chemistry* Bachelor of Science in Mathematics and Physics* Bachelor of Science in Computer Science Bachelor of Science in Civil Engineering Bachelor of Science in Electrical Engineering Bachelor of Science in Electronics Engineering Bachelor of Science in Mechanical Engineering Master of Science in Biology Master of Science in Mathematics and Physics Master of Science in Computer Science Doctor of Philosophy in Environmental Toxicology Doctor of Philosophy in Science & Mathematics Education

Source: Louisiana Board of Regents Inventory of Degree and Certificate Programs-Active Degree Programs.

Post-Baccalaureate Certificate Program

School of Education

Elementary Education Grades 1-5

*Post-Baccalaureate Certificate (PBC) is offered for Certification-Only, Alternate Certification Program.

**Graduate Certificate Programs were implemented in Fall 2017

SUBR 100% Online Degree Programs

Bachelors

Bachelor of Science in Criminal Justice Bachelor of Interdisciplinary Studies Bachelor of Science in Psychology

Masters

Executive Master of Public Administration Master of Business Administration Master of Science in Criminal Justice

ACT Profile of First-Time Freshman

Composite Score	Mal	e	Fema	ale	To	tal
	Number	Percent	Number	Percent	Number	Percent
0-15	138	31.5%	290	33.4%	428	32.7%
16-20	223	50.9%	451	51.9%	674	51.6%
21-25	73	16.7%	117	13.5%	190	14.5%
26-35	4	0.9%	11	1.3%	15	1.1%
Total	438	100.0%	869	100.0%	1307	100.0%

First-time Freshman* ACT Composite Score Profile by Gender Fall 2021

Note: * First-time Freshman students who submitted ACT Test Scores. Source: SUBR, Office of Institutional Effectiveness, SSPS Fall 2021.

Cost-of-Attendance Budget

Living on Campus Estimated 9 Month Cost-of-Attendance Budget Enrolled at Full-Time: 2017-18 to 2021-22

	2017-18	2018-19	2019-20	2020-21	2021-22
Tuition and Fees	\$8,666	\$9,997	\$9,192	\$9,242	\$9,842
Room and Board*	\$8,018	\$8,035	\$8,018	\$8,018	\$8,018
Books and Supplies	\$1,300	\$1,400	\$1,300	\$1,300	\$1,300
Transportation**	\$1,331	\$1,350	\$1,960	\$1,960	\$3,000
Personal/Misc.	\$2,042	\$2,150	\$2,080	\$2,080	\$2,190
Total	\$21,357	\$22,932	\$22,550	\$22,600	\$24,350

Source: SUBR, Office of Student Financial Aid.

Notice: * Average Room and Board (7-Day) Fees. MBA majors will be assessed an additional \$1,000 per semester. **On Campus Fees.

Living off Campus Estimated 9 Month Cost-of-Attendance Budget Enrolled at Full-Time: 2017-18 to 2021-22

	2017-18	2018-19	2019-20	2020-21	2021-22
Tuition and Fees	\$8,666	\$9,997	\$9,192	\$9,242	\$9,842
Room and Board	N/A	N/A	N/A	\$9,430	\$9,932
Books and Supplies	\$1,300	\$1,400	\$1,300	\$1,300	\$1,300
Transportation	N/A	N/A	N/A	\$2,800	\$3,000
Personal/Misc.	\$2,042	\$2,150	\$2,080	\$2,080	\$2,190
Total	\$21,357	\$22,932	\$22,550	\$24,852	\$26,264

Source: SUBR, Office of Student Financial Aid.

Undergraduate Enrollment

01.0000 Agricult 03.0508 Urban F 19.0101 Family a Total College 09.0102 Mass Coll 13.1001 Special 13.1202 Element 13.1202 Element 13.1203 Middle B 23.0101 English 30.9999 Interdisc 50.0903 Music 54.0101 History Total College 11.0701 Comput 14.0801 Civil En 14.1001 Electron 26.0101 Biology 27.0199 Mathem 40.0501 Chemist 43.0104 Crimina 44.0701 Social W 45.1001 Political 45.1101 Sociolog Total Sociolog	and Consumer Sciences e of Humanities & Interdisciplinary Studies ommunications Education M/M GR 1-12 tary Education and Teaching tary Education & Spec. Ed M/MOD GR 1-5 School Education and Special Education M/MOD ciplinary Studies e of Sciences & Engineering ter Science ngineering al Engineering	BS BS BS BS BS BS BS BS BS BIS BIS BA BS BS BS BS BS BS	110 32 115 257 185 N/A 111 2 9 58 110 109 43 627	155 34 115 304 219 N/A 126 1 8 35 110 127 42 668	196 36 108 340 229 N/A 102 1 7 50 99 130 45 663	180 35 88 303 207 1 87 0 7 35 73 108 46	236 48 130 414 204 0 90 0 15 46 111 107
03.0508 Urban F 19.0101 Family a Total Total 09.0102 Mass Co 13.1001 Special 13.1202 Element 13.1203 Middle a 23.0101 English 30.9999 Interdisc 50.0903 Music 54.0101 History Total College 11.0701 Comput 14.0801 Civil En 14.1001 Electrici 14.1001 Electrici 14.1001 Electrici 14.1001 Biology 27.0199 Mathem 40.0501 Chemist 43.0104 Crimina 44.0701 Social W 45.1001 Political 45.1001 Sociolog 51.00204 Speech	Forestry and Consumer Sciences e of Humanities & Interdisciplinary Studies ommunications Education M/M GR 1-12 tary Education and Teaching tary Education & Spec. Ed M/MOD GR 1-5 School Education and Special Education M/MOD ciplinary Studies e of Sciences & Engineering ter Science ngineering al Engineering	BS BS BS BS BS BS BA BIS BIS BA BS	32 115 257 185 N/A 111 2 9 58 110 109 43	34 115 304 219 N/A 126 1 8 35 110 127 42	36 108 340 229 N/A 102 1 7 50 99 130 45	35 88 303 207 1 87 0 7 35 73 108	48 130 414 204 0 90 0 15 46 111
19.0101 Family a 09.0102 Mass College 03.1001 Special 13.1202 Element 13.1202 Element 13.1203 Middle 3 23.0101 English 30.9999 Interdisc 50.0903 Music 54.0101 History Total College 11.0701 Comput 14.0801 Civil En 14.1001 Electron 26.0101 Biology 27.0199 Mathem 40.0501 Chemist 43.0104 Crimina 44.0701 Social W 45.1001 Political 45.1101 Sociolog 51.0204 Speech	and Consumer Sciences e of Humanities & Interdisciplinary Studies ommunications Education M/M GR 1-12 tary Education and Teaching tary Education & Spec. Ed M/MOD GR 1-5 School Education and Special Education M/MOD ciplinary Studies e of Sciences & Engineering ter Science ngineering al Engineering	BS BA BS BS BS BA BIS BIS BA BS	115 257 185 N/A 111 2 9 58 110 109 43	115 304 219 N/A 126 1 8 35 110 127 42	108 340 229 N/A 102 1 7 50 99 130 45	88 303 207 1 87 0 7 35 73 108	130 414 204 0 90 0 15 46 111
19.0101 Family a 09.0102 Mass College 03.1001 Special 13.1001 Special 13.1202 Element 13.1203 Middle 3 23.0101 English 30.9999 Interdisc 50.0903 Music 54.0101 History Total College 11.0701 Comput 14.0801 Civil En 14.1001 Electron 26.0101 Biology 27.0199 Mathem 40.0501 Chemist 42.0101 Psychol 43.0104 Crimina 44.0701 Social W 45.1101 Sociolog Total Sociolog 51.00204 Speech	and Consumer Sciences e of Humanities & Interdisciplinary Studies ommunications Education M/M GR 1-12 tary Education and Teaching tary Education & Spec. Ed M/MOD GR 1-5 School Education and Special Education M/MOD ciplinary Studies e of Sciences & Engineering ter Science ngineering al Engineering	BA BS BS BS BA BIS BIS BA	115 257 185 N/A 111 2 9 58 110 109 43	115 304 219 N/A 126 1 8 35 110 127 42	108 340 229 N/A 102 1 7 50 99 130 45	88 303 207 1 87 0 7 35 73 108	130 414 204 0 90 0 15 46 111
College 09.0102 Mass Coll 13.1001 Special 13.1202 Element 13.1202 Element 13.1203 Middle 3 23.0101 English 30.9999 Interdisc 50.0903 Music 54.0101 History Total College 11.0701 Comput 14.0801 Civil En 14.1001 Electron 26.0101 Biology 27.0199 Mathem 40.0501 Chemist 43.0104 Crimina 43.0104 Crimina 44.0701 Social W 45.1101 Sociolog Total Sociolog 51.00204 Speech 1	ommunications Education M/M GR 1-12 tary Education and Teaching tary Education & Spec. Ed M/MOD GR 1-5 School Education and Special Education M/MOD ciplinary Studies e of Sciences & Engineering ter Science ngineering al Engineering	BS BS BS BA BIS BA BS	185 N/A 111 2 9 58 110 109 43	219 N/A 126 1 8 35 110 127 42	229 N/A 102 1 7 50 99 130 45	207 1 87 0 7 35 73 108	204 0 90 0 15 46 111
09.0102 Mass Co. 13.1001 Special 13.1202 Element 13.1203 Middle 2 23.0101 English 30.9999 Interdisc 50.0903 Music 54.0101 History Total College 11.0701 Comput 14.0801 Civil En 14.1001 Electrica 14.1001 Electrica 14.1001 Biology 27.0199 Mathem 40.0501 Chemist 40.0501 Political 44.0701 Social V 45.1001 Political 45.1001 Sociolog 51.0204 Speech	ommunications Education M/M GR 1-12 tary Education and Teaching tary Education & Spec. Ed M/MOD GR 1-5 School Education and Special Education M/MOD ciplinary Studies e of Sciences & Engineering ter Science ngineering al Engineering	BS BS BS BA BIS BA BS	N/A 111 2 9 58 110 109 43	N/A 126 1 8 35 110 127 42	N/A 102 1 7 50 99 130 45	1 87 0 7 35 73 108	0 90 0 15 46 111
09.0102 Mass Coll 13.1001 Special 13.1202 Element 13.1203 Middle 13.1203 Element 13.1203 Middle 23.0101 English 30.9999 Interdisc 50.0903 Music 54.0101 History Total College 11.0701 Comput 14.0801 Civil En 14.1001 Electric 14.1001 Electric 14.1001 Biology 27.0199 Mathem 40.0501 Chemist 42.0101 Psychol 43.0104 Crimina 44.0701 Social V 45.1101 Social Q 45.1101 Social Q 45.1101 Social Q 51.0204 Speech	ommunications Education M/M GR 1-12 tary Education and Teaching tary Education & Spec. Ed M/MOD GR 1-5 School Education and Special Education M/MOD ciplinary Studies e of Sciences & Engineering ter Science ngineering al Engineering	BS BS BS BA BIS BA BS	N/A 111 2 9 58 110 109 43	N/A 126 1 8 35 110 127 42	N/A 102 1 7 50 99 130 45	1 87 0 7 35 73 108	0 90 0 15 46 111
13.1001 Special 13.1202 Element 13.1203 Middle 13.1203 Middle 23.0101 English 30.9999 Interdiss 50.0903 Music 54.0101 History 54.0101 History 70000 College 11.0701 Comput 14.0801 Civil En 14.1001 Electric 14.1001 Electric 14.1001 Biology 27.0199 Mathem 40.0501 Chemist 40.0501 Political 44.0701 Social V 45.1001 Political 45.1001 Sociolog 51.0204 Speech	Education M/M GR 1-12 tary Education and Teaching tary Education & Spec. Ed M/MOD GR 1-5 School Education and Special Education M/MOD ciplinary Studies e of Sciences & Engineering ter Science ngineering al Engineering	BS BS BS BA BIS BA BS	N/A 111 2 9 58 110 109 43	N/A 126 1 8 35 110 127 42	N/A 102 1 7 50 99 130 45	1 87 0 7 35 73 108	0 90 0 15 46 111
13.1202 Element 13.1203 Middle 2 23.0101 English 30.9999 Interdise 50.0903 Music 50.0903 Music 54.0101 History Total College 11.0701 Comput 14.0801 Civil En 14.1001 Electrica 14.1001 Electron 26.0101 Biology 27.0199 Mathem 40.0501 Chemist Total 42.0101 Psychole 43.0104 Crimina 44.0701 Social V 45.1101 Sociolog Total 51.0204 Speech	tary Education and Teaching tary Education & Spec. Ed M/MOD GR 1-5 School Education and Special Education M/MOD ciplinary Studies e of Sciences & Engineering ter Science ngineering al Engineering	BS BS BA BIS BA BS	111 2 9 58 110 109 43	126 1 8 35 110 127 42	102 1 7 50 99 130 45	87 0 7 35 73 108	90 0 15 46 111
13.1202 Element 13.1203 Middle 23.0101 English 30.9999 Interdise 50.0903 Music 54.0101 History 54.0101 History College 11.0701 Comput 14.0801 Civil En 14.1001 Electric 14.1001 Electron 26.0101 Biology 27.0199 Mathem 40.0501 Chemist 40.0501 Political 43.0104 Crimina 44.0701 Social V 45.1101 Sociolog 51.0204 Speech	tary Education & Spec. Ed M/MOD GR 1-5 School Education and Special Education M/MOD ciplinary Studies e of Sciences & Engineering ter Science ngineering al Engineering	BS BS BA BIS BA BS	2 9 58 110 109 43	1 8 35 110 127 42	1 7 50 99 130 45	0 7 35 73 108	0 15 46 111
13.1203 Middle 1 23.0101 English 30.9999 Interdisc 50.0903 Music 54.0101 History 54.0101 History College 11.0701 Comput 14.0801 Civil En 14.1001 Electron 26.0101 Biology 27.0199 Mathem 40.0501 Chemist 42.0101 Psychole 43.0104 Crimina 44.0701 Social V 45.1101 Sociolog 51.0204 Speech	School Education and Special Education M/MOD ciplinary Studies e of Sciences & Engineering ter Science ngineering al Engineering	BS BA BIS BA BS	9 58 110 109 43	8 35 110 127 42	7 50 99 130 45	7 35 73 108	15 46 111
23.0101 English 30.9999 Interdisc 50.0903 Music 54.0101 History Total College 11.0701 Comput 14.0801 Civil En 14.1001 Electric: 14.1001 Electrom 26.0101 Biology 27.0199 Mathem 40.0501 Chemist Action of the second seco	ciplinary Studies e of Sciences & Engineering ter Science ngineering al Engineering	BA BIS BIS BA BS	58 110 109 43	35 110 127 42	50 99 130 45	35 73 108	46 111
30.9999 Interdise 50.0903 Music 54.0101 History Total College 11.0701 Comput 14.0801 Civil En 14.1001 Electric: 14.1001 Electron 26.0101 Biology 27.0199 Mathem 40.0501 Chemist 42.0101 Psychole 43.0104 Crimina 44.0701 Social V 45.1001 Political 45.1001 Social V 45.1001 Social V 51.0204 Speech	ciplinary Studies e of Sciences & Engineering ter Science ngineering al Engineering	BIS BIS BA BS	110 109 43	110 127 42	99 130 45	73 108	111
50.0903 Music 54.0101 History Total College 11.0701 Comput 14.0801 Civil En 14.1001 Electric: 14.1001 Electron 26.0101 Biology 27.0199 Mathem 40.0501 Chemist 42.0101 Psychole 43.0104 Crimina 44.0701 Social V 45.1001 Political 45.1001 Social V 51.0204 Speech	e of Sciences & Engineering ter Science ngineering al Engineering	BIS BA BS	109 43	127 42	130 45	108	
54.0101 History Total Total College College 11.0701 Comput 14.0801 Civil En 14.1001 Electric: 14.1001 Electron 26.0101 Biology 27.0199 Mathem 40.0501 Chemist 42.0101 Psychole 43.0104 Crimina 44.0701 Social V 45.1001 Political 45.1001 Sociolog 51.0204 Speech	e of Sciences & Engineering ter Science ngineering al Engineering	BA BS	43	42	45		107
Total College 11.0701 Comput 14.0801 Civil En 14.1001 Electric: 14.1001 Electron 14.1001 Biology 26.0101 Biology 27.0199 Mathem 40.0501 Chemist Total Nelson 42.0101 Psychole 43.0104 Crimina 44.0701 Social V 45.1001 Political 45.1101 Sociolog Total College 51.0204 Speech	e of Sciences & Engineering ter Science ngineering al Engineering	BS					36
College 11.0701 Comput 14.0801 Civil En 14.1001 Electric: 14.1001 Electron 14.1901 Mechan 15.0303 Electron 26.0101 Biology 27.0199 Mathem 40.0501 Chemist 42.0101 Psychole 43.0104 Crimina 44.0701 Social V 45.1001 Political 45.1101 Sociolog Total College 51.0204 Speech	ter Science ngineering al Engineering				005	564	609
11.0701 Comput 14.0801 Civil En 14.1001 Electrica 14.1901 Mechan 15.0303 Electron 26.0101 Biology 27.0199 Mathem 40.0501 Chemist 40.0501 Chemist 42.0101 Psychology 43.0104 Crimina 44.0701 Social V 45.1001 Political 45.1101 Sociology 51.0204 Speech	ter Science ngineering al Engineering						
14.0801 Civil En 14.1001 Electric: 14.1001 Electric: 14.1901 Mechan 15.0303 Electron 26.0101 Biology 27.0199 Mathem 40.0501 Chemist Total Nelson 42.0101 Psychole 43.0104 Crimina 44.0701 Social V 45.1001 Political 45.1101 Sociolog Total College 51.0204 Speech	ngineering al Engineering		202	222	220	206	212
14.1001 Electric: 14.1901 Mechan 15.0303 Electron 26.0101 Biology 27.0199 Mathem 40.0501 Chemist Total Nelson 42.0101 Psychol 43.0104 Crimina 44.0701 Social V 45.1001 Political 45.1101 Sociolog Total College 51.0204 Speech	al Engineering	DOCL	148	150	143	121	117
14.1901 Mechan 15.0303 Electron 26.0101 Biology 27.0199 Mathem 40.0501 Chemist Total 42.0101 Psychol 43.0104 Crimina 44.0701 Social V 45.1001 Political 45.1101 Sociolog Total Sociolog 51.0204		BSEE	85	118	104	83	105
15.0303 Electron 26.0101 Biology 27.0199 Mathem 40.0501 Chemist Total Nelson 42.0101 Psychol 43.0104 Crimina 44.0701 Social V 45.1001 Political 45.1101 Sociolog Total College 51.0204 Speech	chanical Engineering		217	240	247	238	235
26.0101 Biology 27.0199 Mathem 40.0501 Chemist Total Nelson 42.0101 Psychol 43.0104 Crimina 44.0701 Social V 45.1001 Political 45.1101 Sociolog Total College 51.0204 Speech	nics Engineering Technology	BSME BS	36	36	37	30	233
27.0199 Mathem 40.0501 Chemist Total Nelson 42.0101 Psychol- 43.0104 Crimina 44.0701 Social V 45.1001 Political 45.1101 Sociolog Total College 51.0204 Speech		BS	284	316	318	323	328
40.0501 Chemist Total Nelson 42.0101 Psychol 43.0104 Crimina 44.0701 Social V 45.1001 Political 45.1101 Sociolog Total College 51.0204 Speech	natics and Physics	BS	37	35	29	29	27
Total 42.0101 Psychol 43.0104 Crimina 44.0701 Social V 45.1001 Political 45.1101 Sociolog Total College 51.0204 Speech		BS	64	58	52	55	50
Nelson 42.0101 Psychol 43.0104 Crimina 44.0701 Social V 45.1001 Political 45.1101 Sociolog Total College 51.0204 Speech	,		1,073	1,175	1,150	1,085	1,096
42.0101 Psychological 43.0104 Criminal 44.0701 Social V 45.1001 Political 45.1101 Sociological Total College 51.0204 Speech	Mandela College of Government & Social Science	'es	-,	-,	-,	-,	-,***
43.0104 Crimina 44.0701 Social V 45.1001 Political 45.1101 Sociolog Total College 51.0204 Speech	-	BS	309	326	330	314	358
44.0701 Social V 45.1001 Political 45.1101 Sociolog Total College 51.0204 Speech		BS	407	451	496	439	525
45.1001 Political 45.1101 Sociolog Total 51.0204 Speech		BS	189	174	211	183	165
45.1101 Sociolog Total 51.0204 Speech		BA	106	107	111	111	106
Total 51.0204		BS	81	72	74	90	93
51.0204 Speech	5		1,092	1,130	1,222	1,137	1,247
51.0204 Speech	e of Nursing & Allied Health		,	,	,	,	
-	Pathology and Audiology	BS	93	94	87	53	41
51.2309 Therape	eutic Recreation & Leisure Studies	BS	122	130	172	147	142
-	litation Services	BS	92	116	133	117	92
51.3801 Nursing		BSN	1,164	1,271	1,300	1,275	1,417
Total	, ,		1471	1,611	1,692	1,592	1,692
	e of Business			,	,	,	
0	s Management	BS	378	439	459	399	481
52.0201 Busiles 52.0301 Account	5	BS	146	134	125	104	88
52.0801 Finance		BS	63	59	74	70	81
52.1401 Marketin	6	BS	96	92	104	96	101
Total		22	683	724	762	669	751
			283	226	495	795	751
TOTAL			200	220	475	175	6560

Enrollment in Undergraduate Programs by College, Fall 2017 to Fall 2021

Source: SUBR Fall 2021 SSPS File; Louisiana Board of Regents, Statewide Student Profile System, Program-ID SPCIP_SPCIPRES.

Graduate Enrollment

CIP Code	Programs	Degree Abbr	Fall 2017	Fall 2018	Fall 2019	Fall 2020	Fall 2021
Coue	College Agricultural, Family & Consumer Sciences	ADDF	rall 2017	Fall 2016	Fall 2019	Faii 2020	F all 2021
03.0508	Urban Forestry	MS	20	9	8	8	19
03.0508	Urban Forestry	PHD	20	26	25	24	32
05.0500	Total	TILD	45	35	33	32	51
	College of Humanities & Interdisciplinary Studies						
13.0401	Educational Leadership	MED	43	27	14	15	18
13.1202	Elementary Education GR 1-5	MAT	-13	0	6	2	7
13.1101	School Counseling **	MA	2	0	0	0	(
1011101	Total		52	27	20	17	25
	College of Sciences & Engineering						
11.0701	Computer Science	MS	63	37	36	36	88
13.1399	Science and Mathematics Education	PHD	51	56	55	46	43
14.0101	Engineering	ME	26	26	26	24	17
26.0101	Biology	MS	21	24	18	16	15
26.1006	Environmental Toxicology	PHD	20	18	14	10	13
27.0199	Mathematics and Physics	MS	6	9	6	3	4
	Total		187	170	155	135	180
	Nelson Mandela College of Government & Social Scienc	es					
43.0104	Criminal Justice	MS	79	67	59	60	41
44.0401	Public Administration	MPA	103	105	88	86	62
44.0501	Public Policy Analysis	PHD	61	77	73	67	92
45.0101	Social Sciences	MA	31	30	22	23	21
	Total		274	279	242	236	216
	College of Nursing & Allied Health						
42.2803	Clinical Mental Health Counseling	MA	49	44	42	36	32
51.0204	Speech-Language Pathology	MS	57	52	44	33	46
51.2309	Therapeutic Recreation**	MS	10	4	1	1	0
51.2310	Clinical Rehabilitation Counseling	MS	21	31	33	31	32
51.3805	Family Nurse	MSN	93	87	87	73	53
51.3808	Nursing	PHD	5	7	9	7	9
51.3818	Nursing Practice	DNP	5	0	0	8	9
	Total		240	225	216	174	181
	College of Business		100	0.0		10.0	100
52.0201	Business Administration	MBA	102	90	115	126	138
	Total		102	90	115	126	138
	Law Center	No. and					
22.0101	Law	JD	NA	NA	NA	NA	909
	Total		NA	NA	NA	NA	909
	Undeclared Majors		226	495	795	37	57
	TOTAL GRADUATE						1757

Enrollment in Graduate Programs by College, Fall 2017 to Fall 2021

Source: SUBR Fall 2021 SSPS File; Louisiana Board of Regents, Statewide Student Profile System, Program-ID SPCIP_SPCIPRES.

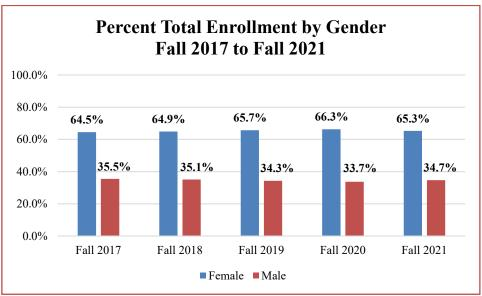
Notice: *The Board of Regents approved the Graduate Certificate in Supply Chain Management; and the Graduate Certificate in Therapeutic Recreation; and **Termination of the Master of Arts in School Counseling, and the Master of Science in Therapeutic Recreation, 09/27/2018.

Enrollment Demographics

	Fall 2017 to Fall 2021								
	Male		Fem	Female					
Year	Number	Percent	Number	Percent	Total				
Fall 2017	2,292	35.5	4,167	64.5	6,459				
Fall 2018	2,349	35.1	4,344	64.9	6,693				
Fall 2019	2,451	34.3	4,689	65.7	7,140				
Fall 2020	2,333	33.7	4,584	66.3	6,917				
Fall 2021	2,887	34.7	5,430	65.3	8,317				

Total Enrollment by Gender Fall 2017 to Fall 2021

Source: Louisiana Board of Regents, Statewide Student Profile System, Program-ID SSPSLOAD.



Source: Louisiana Board of Regents, Statewide Student Profile System, Program-ID SSPSLOAD.

Enrollment Demographics (Cont.)

Total Enrollment by Race Fall 2017 through Fall 2021									
Race	Fall 2017	Fall 2018	Fall 2019	Fall 2020	Fall 2021				
Black	5,895	6,114	6,366	6,279	7,187				
White	197	201	246	187	473				
Other	367	378	528	451	657				
Total	6,459	6,693	7,140	6,917	8,317				

Source: Louisiana Board of Regents, Statewide Student Profile System, Program-ID SPHOM_SPHOMC.

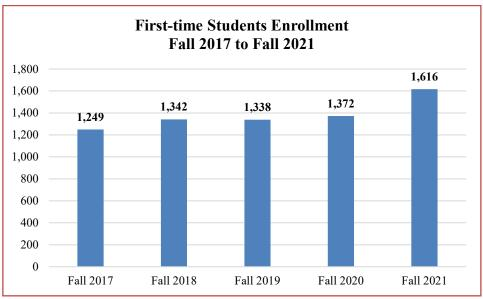
Undergraduate Graduate Total Male Female Residency Number % Number % Number % Number % Number % Louisiana 5,004 76.3 1,112 63.3 2,088 72.3 4,028 74.2 6,116 73.58 Out-of-State 1,533 23.4 454 25.8 677 23.4 1,310 24.1 1,987 23.9 International 23 0.4 191 10.9 122 4.2 92 1.7 214 2.6 6,560 100.0 100.0 2,887 100.0 5,430 100.0 8,317 100.0 Total 1,757

Total Enrollment by Residency, Fall 2021

Source: Louisiana Board of Regents, Statewide Student Profile System, Program-ID SPHOM_SPHOMC.

First-time Students Enrollment Fall 2017 to Fall 2021							
Year	Number						
Fall 2017	1,249						
Fall 2018	1,342						
Fall 2019	1,338						
Fall 2020	1,372						
Fall 2021	1,616						

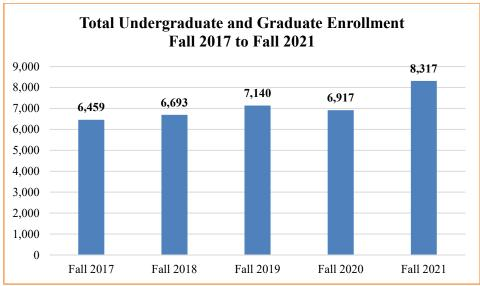
Source: Louisiana Board of Regents, Statewide Student Profile System, Program-ID SSPSFRESH_SPFTFTEN.



Source: Louisiana Board of Regents, Statewide Student Profile System, Program-ID SSPSFRESH_SPFTFTEN.

	Fall 2	2017	Fall 2	018	Fall 2	019	Fall 2	.020	Fall 2	021
Classification	Number	%								
Undergraduate										
Preparatory	162	2.9	189	3.2	414	6.6	582	9.5	562	8.6
Freshman	1,482	27.0	1,671	28.6	1,574	24.9	1,546	25.20	2,000	30.5
Sophomore	1,048	19.1	1,134	19.4	1,194	18.9	1,098	17.9	1,130	17.2
Junior	981	17.9	972	16.7	1,051	16.6	975	15.9	1,009	15.4
Senior	1,667	30.4	1,704	29.2	1,656	26.2	1,695	27.6	1,676	25.5
Other	147	2.7	168	2.9	435	6.9	249	4.1	183	2.8
Total	5,487	100.00	5,838	100.00	6,324	100.00	6,145	100.00	6,560	100.00
Graduate										
Professional	0	0.0	0	0.0	0	0.0	8	1.0	918	52.2
Masters	795	81.8	659	75.1	620	76.0	591	76.6	611	34.8
Doctoral	170	17.5	187	21.5	183	22.4	169	21.9	228	13.0
Other	7	0.7	9	3.4	13	1.6	4	0.5	0	0.0
Total	972	100.00	855	100.00	816	100.00	772	100.00	1,757	100.00
Total Undergraduates										
and Graduates	6,4	59	6,69	93	7,14	40	6,9	17	8,31	17

Undergraduate and Graduate Enrollment by Classification and Level, Fall 2017 to Fall 2021

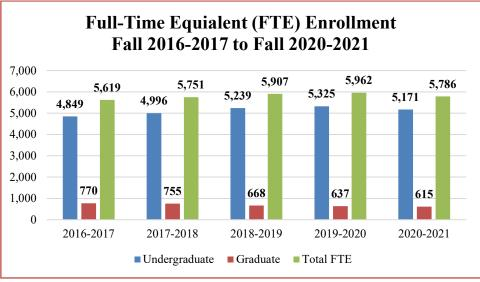


Source: Louisiana Board of Regents, Statewide Student Profile System, Program-ID SSPSLOAD.

	Undergrad	luate	Graduat	te						
Year	Credit Hours	FTE	Credit Hours	FTE	Total FTE					
2016-2017	145,476.0	4,849.20	18,485.0	770.20	5,619.40					
2017-2018	149,867.0	4,995.56	18,123.0	755.12	5,750.68					
2018-2019	157,183.0	5,239.43	16,021.0	667.54	5,906.97					
2019-2020	159,761.0	5,325.36	15,287.0	636.95	5,962.31					
2020-2021	155,144.0	5,171.46	14,751.0	614.62	5,786.08					

Full-Time Equivalent (FTE) Enrollment Fall 2016-2017 to 2020-2021

Source: Louisiana Board of Regents, Student Credit Hour Production Data, Program-ID SCHANNUAL_SCHFTERPT.



Source: Louisiana Board of Regents, Student Credit Hour Production Data, Program-ID SCHANNUAL_SCHFTERPT. Note: Numbers are rounded to the nearest integer.

Enrollment by	CIP Code	, Degree Su	bject Area	, Level, and	Classification,	Fall 2021

				Unde	rgradu	uate						Grad	uate		
CIP Code I	Description	Prep	Freshman	Soph	Junior	Senior	Other Ugrad	Total	Jos C		Mast	Doctoral	Spec	Other Grad	Total
00.0000 ***UNCOMMITTE	ED STUDENTS	562	9	12	5	3	160	751		0 .	14	43	0	0	57
01.0000 Agriculture, Gene	ral	0	87	50	43	54	2	236		0	0	0	0	0	0
03.0508 Urban Forestry		0	16	12	10	10	0	48		0 .	19	32	0	0	51
09.0102 Mass Communica	ation/ Media Studies	0	55	38	48	63	0	204		0	0	0	0	0	0
11.0701 Computer Science	е	0	60	35	40	77	0	212		0 8	38	0	0	0	88
13.0401 Educational Lead General	ership and Administration,	0	0	0	0	0	0	0		0 .	18	0	0	0	18
13.1202 Elementary Educ	ation and Teaching	0	23	18	22	27	0	90		0	7	0	0	0	7
13.1203 Junior High/ Inter Education and Te	mediate/ Middle School eaching	0	10	2	2	1	0	15		D	0	0	0	0	0
	on and Professional ecific Subject Areas, Other	0	0	0	0	0	0	0		0	0	43	0	0	43
14.0101 Engineering, Gen	eral	0	0	0	0	0	0	0		0 .	17	0	0	0	17
14.0801 Civil Engineering	, General	0	41	18	16	42	0	117		0	0	0	0	0	0
14.1001 Electrical and Ele	ctronics Engineering	0	41	20	11	33	0	105		0	0	0	0	0	0
14.1901 Mechanical Engir	neering	0	82	43	36	72	2	235		0	0	0	0	0	0
15.0303 Electrical, Electro Engineering Tech	nic and Communications nology/ Technician	0	7	5	3	6	1	22		0	0	0	0	0	0
19.0101 Family and Const Sciences, Genera	umer Sciences/ Human al	0	42	26	14	48	0	130		D	0	0	0	0	0
22.0101 Law		0	0	0	0	0	0	0	90	9	0	0	0	0	909
23.0101 English Language	e and Literature, General	0	13	9	7	17	0	46		0	0	0	0	0	0
26.0101 Biology/ Biologica	al Sciences, General	0	135	72	50	71	0	328		0 .	15	0	0	0	15
26.1006 Environmental To	oxicology	0	0	0	0	0	0	0		0	0	13	0	0	13
27.0199 Mathematics, Oth	ner	0	8	2	7	10	0	27		0	4	0	0	0	4
30.9999 Multi-/ Interdiscip	linary Studies, Other	0	28	13	14	56	0	111		0	0	0	0	0	0
40.0501 Chemistry, Gener	ral	0	19	15	5	11	0	50		0	0	0	0	0	0
42.0101 Psychology, Gen	eral	0	113	86	59	100	0	358		0	0	0	0	0	0
42.2803 Counseling Psycl	nology	0	0	0	0	0	0	0		0 3	32	0	0	0	32
43.0104 Criminal Justice/	Safety Studies	0	178	91	103	153	0	525		0 4	41	0	0	0	41
44.0401 Public Administra	tion	0	0	0	0	0	0	0		0 6	62	0	0	0	62
44.0501 Public Policy Ana	lysis, General	0	0	0	0	0	0	0		0	0	92	0	0	92
44.0701 Social Work		0	46	28	29	62	0	165		0	0	0	0	0	0
45.0101 Social Sciences,	General	0	0	0	0	0	0	0		0 2	21	0	0	0	21
45.1001 Political Science	and Government, General	0	29	15	22	40	0	106		0	0	0	0	0	0

Source: Louisiana Board of Regents, Statewide Student Profile System, Program-ID SPCIPMAJOR_SPCIPD.

	_			Underg	radua	te					Grad	uate				
CIP Code	Description	Prep	Freshman	Soph	Junior	Senior	Other Ugrad	Total	Prof	Mast	Doctoral	Spec	Other Grad	Total		
45.1101	Sociology	0	23	8	17	44	1	93	(0	0	0	0	0		
50.0903	Music Performance, General	0	40	22	19	26	0	107	(0	0	0	0	0		
51.0204	Audiology/ Audiologist and Speech- Language Pathology/ Pathologist	0	7	10	7	15	2	41	C	46	0	0	0	46		
51.2309	Therapeutic Recreation/ Recreational Therapy	0	43	26	19	54	0	142	(0	0	0	0	0		
51.2310	Vocational Rehabilitation Counseling/ Counselor	0	20	20	17	35	0	92	(32	0	0	0	32		
51.3801	Registered Nursing/ Registered Nurse	0	505	260	272	366	14	1,417	(0 0	0	0	0	0		
51.3805	Family Practice Nurse/ Nursing	0	0	0	0	0	0	0	(53	0	0	0	53		
51.3808	Nursing Science	0	0	0	0	0	0	0	() 4	5	0	0	9		
51.3818	Nursing Practice	0	0	0	0	0	0	0	ç	0	0	0	0	9		
52.0201	Business Administration and Management, General	0	230	109	61	81	0	481	(138	0	0	0	138		
52.0301	Accounting	0	22	22	16	28	0	88	(0	0	0	0	0		
52.0801	Finance, General	0	18	12	16	35	0	81	(0	0	0	0	0		
52.1401	Marketing/ Marketing Management, General	0	42	23	16	20	0	101	(0 0	0	0	0	0		
54.0101	History, General	0	8	8	3	16	1	36	(0 0	0	0	0	0		
	Total Students	562	2,000	1,130	1,009	1,676	183	6,560	918	611	228	0	0	1,757		

Enrollment by CIP Code, Degree Subject Area, Level, and Classification, Fall 2021 (Cont.)

Source: Louisiana Board of Regents, Statewide Student Profile System, Program-ID SPCIPMAJOR_SPCIPD.

		Undergr	aduate Er	rollment		Graduate Enrollment						
Parish	Total	White	Black	Other	% Black	Total	White	Black	Other	% Black		
Acadia	23	1	21	1	91.3	15	8	7	0	46.7		
Allen	10	1	9	0	90.0	1	0	1	0	100.0		
Ascension	171	3	158	10	92.4	45	15	24	6	53.3		
Assumption	35	1	33	1	94.3	4	1	2	1	50.0		
Avoyelles	18	0	17	1	94.4	5	3	2	0	40.0		
Beauregard	3	0	3	0	100.0	5	1	4	0	80.0		
Bienville	2	0	2	0	100.0	1	0	1	0	100.0		
Bossier	25	0	23	2	92.0	4	2	1	1	25.0		
Caddo	161	0	158	3	98.1	22	5	15	2	68.2		
Calcasieu	66	0	63	3	95.5	30	8	17	5	56.7		
Caldwell	8	0	7	1	87.5	1	0	1	0	100.0		
Catahoula	4	0	4	0	100.0	0	0	0	0	-		
Claiborne	2	0	2	0	100.0	0	0	0	0	-		
Concordia	27	1	24	2	88.9	2	0	2	0	100.0		
De Soto	10	0	10	0	100.0	1	1	0	0	0.0		
East Baton Rouge	1,923	34	1,777	112	92.4	449	73	333	43	74.2		
East Carroll	13	0	13	0	100.0	3	0	3	0	100.0		
East Feliciana	70	1	65	4	92.9	8	1	7	0	87.5		
Evangeline	10	0	10	0	100.0	2	2	0	0	0.0		
Franklin	29	0	27	2	93.1	3	0	3	0	100.0		
Grant	1	0	1	0	100.0	2	2	0	0	0.0		
Iberia	56	2	52	2	92.9	4	0	3	1	75.0		
Iberville	109	0	100	9	91.7	37	9	26	2	70.3		
Jackson	3	0	3	0	100.0	1	0	1	0	100.0		
Jefferson	157	3	149	5	94.9	41	4	33	4	80.5		
Jefferson Davis	24	1	22	1	91.7	2	1	1	0	50.0		
La Salle	5	0	4	1	80.0	3	2	1	0	33.3		
Lafayette	141	2	131	8	92.9	50	22	24	4	48.0		
Lafourche	17	0	16	1	94.1	5	4	1	0	20.0		
Lincoln	7	0	7	0	100.0	3	0	3	0	100.0		
Livingston	50	6	39	5	78.0	23	15	7	1	30.4		
Madison	15	0	15	0	100.0	9	1	7	1	77.8		
Morehouse	14	0	13	1	92.9	5	0	5	0	100.0		
Natchitoches	28	1	26	1	92.9	6	3	3	0	50.0		
Orleans	375	1	362	12	96.5	79	6	68	5	86.1		
Ouachita	127	0	124	3	97.6	17	3	13	1	76.5		
Plaquemines	12	0	11	1	91.7	4	0	4	0	100.0		
Pointe Coupee	23	0	22	1	95.7	11	2	9	0	81.8		
Rapides	162	1	153	8	95.7	21	10	10	1	47.6		
Red River	102	0	10	0	100.0	0	0	0	0	0.17		

Enrollment by Paris	, Student Level	, and Race.	, Fall 2021
----------------------------	-----------------	-------------	-------------

Source: Louisiana Board of Regents, Statewide Student Profile System, Program-ID SPUGGR.

		Undergr	aduate Er	rollment		Graduate Enrollment					
Parish	Total	White	Black	Other	% Black	Total	White	Black	Other	% Black	
Richland	4	0	4	0	100.0	3	1	2	0	66.7	
Sabine	5	0	5	0	100.0	1	1	0	0	0.0	
St. Bernard	11	0	10	1	90.9	5	2	3	0	60.0	
St. Charles	35	0	34	1	97.1	3	1	1	1	33.3	
St. Helena	22	0	21	1	95.5	5	0	5	0	100.0	
St. James	49	1	46	2	93.9	6	1	5	0	83.3	
St. John	73	0	72	1	98.6	9	2	7	0	77.8	
St. Landry	158	3	152	3	96.2	13	2	9	2	69.2	
St. Martin	67	1	66	0	98.5	13	0	11	2	84.6	
St. Mary	227	75	128	24	56.4	7	3	4	0	57.1	
St. Tammany	57	0	48	9	84.2	31	17	12	2	38.7	
Tangipahoa	88	0	84	4	95.5	25	10	15	0	60.0	
Tensas	11	0	11	0	100.0	2	0	2	0	100.0	
Terrebonne	54	1	49	4	90.7	12	4	7	1	58.3	
Union	3	0	3	0	100.0	2	0	2	0	100.0	
Vermillion	10	0	10	0	100.0	1	1	0	0	0.0	
Vernon	5	0	5	0	100.0	3	0	3	0	100.0	
Washington	47	0	41	6	87.2	16	2	14	0	87.5	
Webster	20	0	18	2	90.0	3	0	2	1	66.7	
West Baton Rouge	77	2	73	2	94.8	22	6	14	2	63.6	
West Feliciana	32	2	29	1	90.6	6	0	6	0	100.0	
Winn	3	0	3	0	100.0	0	0	0	0	-	
Louisiana Totals	5,004	144	4,598	262	91.9	1,112	257	766	89	68.9	
Out of State Totals	1,533	11	1,399	123	91.3	454	51	335	68	73.8	
International Totals	23	5	14	4	60.9	191	5	75	111	39.3	
Institution Total	6,560	160	6,011	389	91.6	1,757	313	1,176	268	66.9	

Enrollment by Parish, Student Level, and Race, Fall 2021 (Cont.)

Source: Louisiana Board of Regents, Statewide Student Profile System, Program-ID SPUGGR.

	I	First-Time	e Student	Enrollme	ent		Тс	otal Enrollr	nent	
Parish	Total	White	Black	Other	% Black	Total	White	Black	Other	% Black
Acadia	5	0	5	0	100.0	38	9	28	1	73.7
Allen	2	0	2	0	100.0	11	1	10	0	90.9
Ascension	44	2	42	0	95.5	216	18	182	16	84.3
Assumption	11	0	10	1	90.9	39	2	35	2	89.7
Avoyelles	2	0	2	0	100.0	23	3	19	1	82.6
Beauregard	0	0	0	0	-	8	1	7	0	87.5
Bienville	1	0	1	0	100.0	3	0	3	0	100.0
Bossier	6	0	5	1	83.3	29	2	24	3	82.8
Caddo	56	0	55	1	98.2	183	5	173	5	94.5
Calcasieu	22	0	20	2	90.9	96	8	80	8	83.3
Caldwell	6	0	6	0	100.0	9	0	8	1	88.9
Catahoula	1	0	1	0	100.0	4	0	4	0	100.0
Claiborne	0	0	0	0	-	2	0	2	0	100.0
Concordia	7	1	6	0	85.7	29	1	26	2	89.7
DeSoto	1	0	1	0	100.0	11	1	10	0	90.9
East Baton Rouge	357	2	340	15	95.2	2,372	107	2,110	155	89.0
East Carroll	3	0	3	0	100.0	16	0	16	0	100.0
East Feliciana	10	0	9	1	90.0	78	2	72	4	92.3
Evangeline	3	0	3	0	100.0	12	2	10	0	83.3
Franklin	10	0	10	0	100.0	32	0	30	2	93.8
Grant	0	0	0	0	-	3	2	1	0	33.3
Iberia	13	0	12	1	92.3	60	2	55	3	91.7
Iberville	33	0	29	4	87.9	146	9	126	11	86.3
Jackson	1	0	1	0	100.0	4	0	4	0	100.0
Jefferson	56	0	55	1	98.2	198	7	182	9	91.9
Jefferson Davis	7	0	7	0	100.0	26	2	23	1	88.5
La Salle	1	0	0	1	0.0	8	2	5	1	62.5
Lafayette	41	0	38	3	92.7	191	24	155	12	81.2
Lafourche	1	0	1	0	100.0	22	4	17	1	77.3
Lincoln	4	0	4	0	100.0	10	0	10	0	100.0
Livingston	8	0	8	0	100.0	73	21	46	6	63.0
Madison	5	0	5	0	100.0	24	1	22	1	91.7
Morehouse	5	0	4	1	80.0	19	0	18	1	94.7
Natchitoches	14	0	14	0	100.0	34	4	29	1	85.3
Orleans	112	0	110	2	98.2	454	7	430	17	94.7
Ouachita	33	0	31	2	93.9	144	3	137	4	95.1
Plaquemines	4	0	3	1	75.0	16	0	15	1	93.8
Pointe Coupee	7	0	6	1	85.7	34	2	31	1	91.2
Rapides	22	0	21	1	95.5	183	11	163	9	89.1
Red River	5	0	5	0	100.0	10	0	10	0	100.0

First-Time Student Enrollment by Parish and Race, Fall 2021

Source: Louisiana Board of Regents, Statewide Student Profile System, Program-ID SSPSFRESH_SPFTFTEN.

	I	First-Time	e Student	t Enrollme	ent	Total Enrollment					
Parish	Total	White	Black	Other	% Black	Total	White	Black	Other	% Black	
Richland	1	0	1	0	100.0	7	1	6	0	85.7	
Sabine	2	0	2	0	100.0	6	1	5	0	83.3	
St. Bernard	4	0	3	1	75.0	16	2	13	1	81.3	
St. Charles	11	0	11	0	100.0	38	1	35	2	92.1	
St. Helena	4	0	4	0	100.0	27	0	26	1	96.3	
St. James	12	0	12	0	100.0	55	2	51	2	92.7	
St. John	15	0	14	1	93.3	82	2	79	1	96.3	
St. Landry	25	0	25	0	100.0	171	5	161	5	94.2	
St. Martin	14	0	14	0	100.0	80	1	77	2	96.3	
St. Mary	17	0	16	1	94.1	234	78	132	24	56.4	
St. Tammany	15	0	15	0	100.0	88	17	60	11	68.2	
Tangipahoa	21	0	20	1	95.2	113	10	99	4	87.6	
Tensas	5	0	5	0	100.0	13	0	13	0	100.0	
Terrebonne	15	0	14	1	93.3	66	5	56	5	84.8	
Union	2	0	2	0	100.0	5	0	5	0	100.0	
Vermillion	2	0	2	0	100.0	11	1	10	0	90.9	
Vernon	2	0	2	0	100.0	8	0	8	0	100.0	
Washington	17	0	14	3	82.4	63	2	55	6	87.3	
Webster	7	0	7	0	100.0	23	0	20	3	87.0	
West Baton Rouge	8	0	8	0	100.0	99	8	87	4	87.9	
West Feliciana	5	0	5	0	100.0	38	2	35	1	92.1	
Winn	0	0	0	0	-	3	0	3	0	100.0	
Louisiana Totals	1,123	5	1,071	47	95.4	6,116	401	5,364	351	87.7	
Out of State Totals	491	2	456	33	92.9	1,987	62	1,734	191	87.3	
International Totals	2	2	0	0	0.0	214	10	89	115	41.6	
Institutional Totals	1,616	9	1,527	80	94.5	8,317	473	7,187	657	86.4	

First-Time Student Enrollment by Parish and Race, Fall 2021 (Cont.)

Source: Louisiana Board of Regents, Statewide Student Profile System, Program-ID SSPSFRESH_SPFTFTEN.

Map of Total Enrollment by Parish, Fall 2021

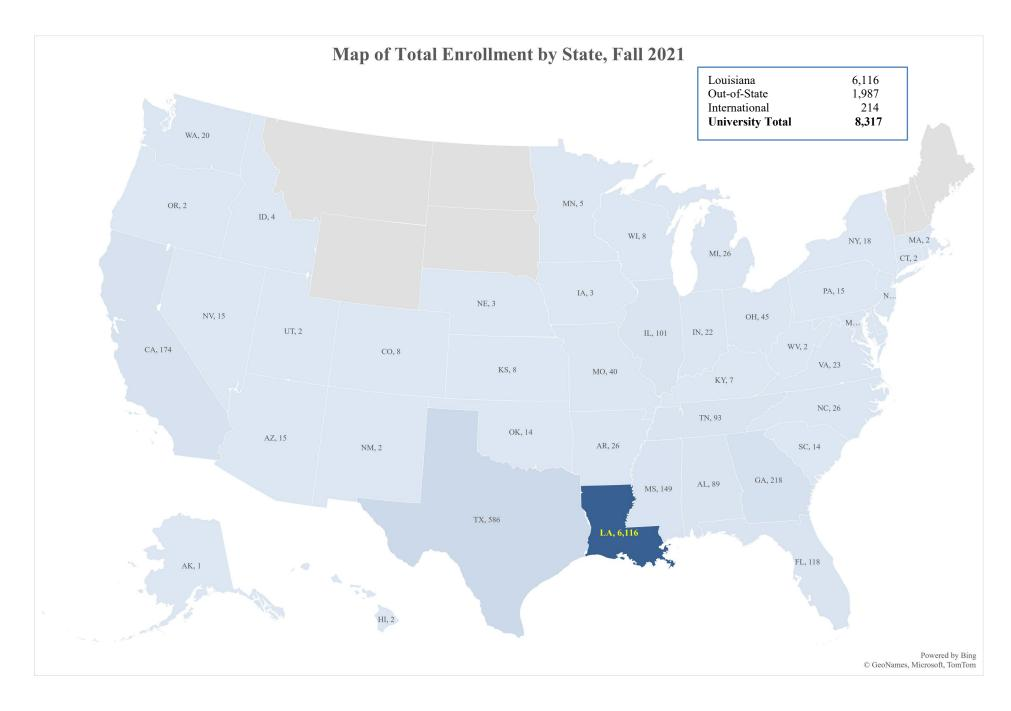


East Baton Rouge Parish	2,372
Louisiana Excluding East Baton Rouge	3,744
Total Louisiana	6,116
University Total	8,317

Enrollment b	v State of Origin.	Gender, Student Leve	l, and Race, Fall 2021

		Ge	ender	S	tudent Level		Race				
State	Total Students	Male	Female	Undergraduate	Graduate	Professional	White	Black	Other		
Alabama	89	33	56	67	8	14	1	84	4		
Alaska	1	1	0	0	0	1	1	0			
Arizona	15	5	10	11	1	3	1	12			
Arkansas	26	11	15	19	3	4	1	23			
Armed Forces Europe, the Middle East, & Canada	2	1	1	1	1	0	0	1			
California	174	42	132	145	7	22	4	155	1		
Colorado	8	2	6	4	1	3	2	5			
Connecticut	2	2	0	1	1	0	0	0			
Delaware	3	2	1	1	0	2	0	3			
District of Columbia	15	3	12	14	0	1	0	13			
Florida	118	55	63	80	7	31	6	102			
Georgia	218	90	128	165	12	41	0	202			
Hawaii	2	0	2	0	0	2	0	0			
daho	4	2	2	0	1	3	3	0			
llinois	101	34	67	91	1	9	1	95			
ndiana	22	11	11	15	2	5	2	19			
owa	3	0	3	2	0	1	2	1			
Kansas	8	5	3	7	0	1	0	8			
Kentucky	7	3	4	6	1	0	1	6			
Maryland	44	17	27	29	3	12	0	40			
Aassachusetts	2	0	2	0	0	2	1	1			
lichigan	26	11	15	19	2	5	0	24			
<i>I</i> innesota	5	0	5	4	0	1	0	4			
Mississippi	149	43	106	116	16	17	4	139			
Missouri	40	43 14	26	34	0	6	- 3	34			
Nebraska	3	14	20	1	1	1	2	1			
Nevada	15	2	13	14	0	1	0	13			
New Jersey	14	7	7	5	0	9	1	11			
New Mexico	2	0	2	1	0	1	0	1			
New York	18	8	10	8	2	8	2	13			
North Carolina	26	9	17	14	3	9	1	21			
Dhio	45	13	32	38	1	6	1	39			
Oklahoma	14	4	10	10	1	3	0	13			
Dregon	2	1	1	1	0	1	0	2			
Pennsylvania	15	8	7	8	1	6	3	11			
Rhode Island	1	0	1	0	0	1	0	1			
South Carolina	14	8	6	9	1	4	1	13			
Tennessee	93	35	58	72	6	15	2	81			
Texas	586	176	410	484	22	80	14	503			
Jtah	2	2	0	0	0	2	1	1			
/irginia	23	7	16	15	2	6	0	16			
Vashington	20	5	15	15	2	3	1	17			
Vest Virginia	2	1	1	0	1	1	0	0			
Wisconsin	8	3	5	7	0	1	0	6			
Out of State Totals	1,987	677	1,310	1,533	110	344	62	1,734	19		
Louisiana Totals	6,116	2,088	4,028	5,004	554	558	401	5,364	3		
International Totals	214	122	92	23	175	16	10	89	1		
Institution Total	8,317	2,887	5,430	6,560	839	918	473	7,187	6		

Source: Louisiana Board of Regents, Statewide Student Profile System, Program-ID SPHOM_SPHOMS.



	StudentsWalePenaleOndergraduateGraduateProfessionalWinteBlack101001003122100311001000110100101101000142213004422211112110200011010010011010101111001001011001001011100101010110010101011001010331100101031100101031100110103110011010311001 <th>Race</th> <th></th>	Race							
Country		Male	Female	Undergraduate	Graduate	Professional	White	Black	Other
Argentina	1	0	1	0	0	1	0	0	1
Bahamas, The	3	1	2	2	1	0	0	3	0
Bangladesh	1	1	0	0	1	0	0	0	1
British Virgin Islands	1	1	0	1	0	0	0	1	0
Cameroon	4	2	2	1	3	0	0	4	0
Canada	4	2	2	2	1	1	1	1	2
China	2	1	1	0	2	0	0	0	2
Colombia	1	1	0	1	0	0	0	0	1
Ethiopia	1	0	1	0	1	0	0	1	0
France	1	1	0	0	1	0	0	1	0
Ghana	17	6	11	1	16	0	0	16	1
Guinea	1	1	0	0	1	0	0	1	0
Iceland	1	0	1	1	0	0	1	0	0
India	89	61	28	1	87	1	0	3	86
Iran	1	1	0	0	1	0	1	0	0
Kenya	6	3	3	1	5	0	0	6	0
Laos	6	3	3	0	0	6	0	2	4
Morocco	1	0	1	0	1	0	0	1	0
Nepal	1	0	1	1	0	0	1	0	0
Nigeria	30	16	14	1	29	0	0	30	0
Paraguay	1	1	0	0	0	1	0	0	1
Philippines	4	1	3	0	4	0	0	0	4
Saudi Arabia	2	1	1	2	0	0	1	0	1
Senegal	1	0	1	0	1	0	0	1	0
St. Kitts And Nevis	1	0	1	0	0	1	0	0	1
Tanzania	2	1	1	0	2	0	0	2	0
Тодо	1	1	0	1	0	0	0	1	0
Tonga	3	1	2	0	0	3	0	2	1
Turkey	3	3	0	0	3	0	2	0	1
Turkmenistan	1	1	0	0	0	1	0	0	1
Uganda	1	0	1	0	1	0	0	1	0
United States	20	10	10	6	14	0	2	11	7
Western Sahara	1	1	0	0	0	1	1	0	0
Zimbabwe	1	0	1	1	0	0	0	1	0
International Totals	214	122	92	23	175	16	10	89	115
Louisiana Totals	6,116	2,088	4,028	5,004	554	558	401	5,364	351
Out of State Totals	1,987	677	1,310	1,533	110	344	62	1,734	191
Institution Total	8,317	2,887	5,430	6,560	839	918	473	7,187	657

International Student Enrollment by Country, Gender, Student Level, and Race, Fall 2021

Source: Louisiana Board of Regents, Statewide Student Profile System, Program-ID SPHOM_SPHOMC.

International Student Information Fall 2021

The International Students Office was established to assist the F-1 International Students in meeting various U.S. Citizenship and Immigration Services (USCIS) requirements throughout the study period and provide information designed to facilitate the adjustment of International Students to live in the United States and Southern University. The International Students Office serves as the final phase once the International Student has been admitted into the University (Undergraduate Admission Office and Graduate School Admission Office) by determining their compliance with the University and/or U.S. Government regulations, laws, policies and their ability to finance their program at Southern University and A&M College.

Argentina	France	Nepal	Tonga
Bahamas, The	Ghana	Nigeria	Turkey
Bangladesh	Guinea	Paraguay	Turkmenistan
British Virgin Islands	Iceland	Philippines	Uganda
Cameroon	India	Saudi Arabia	United States
Canada	Iran	Senegal	Western Sahara
China	Kenya	St. Kitts And Nevis	Zimbabwe
Colombia	Laos	Tanzania	
Ethiopia	Morocco	Тодо	

Our international students are very diverse and originate from countries all around the world, such as:

Source: Louisiana Board of Regent, Statewide Student Profile System.

Retention Rates

Full-Time First-Time-in-College Retention Rates by Program CIP Code and Major: Fall 2020 to Fall 2021

						Same Ins	titution			
CIP Code	Major	Fall 2020-2021 FTIC Cohort	Total Retained	%	Same Major	%	Major Changed	%	No Show	%
01.0000	Agricultural Sciences	51	34	66.67	32	62.75	2	3.92	17	33.33
03.0508	Urban Forestry	11	10	90.91	8	72.73	2	18.18	1	9.09
09.0102	Mass Communications	39	24	61.54	18	46.15	6	15.38	15	38.46
11.0701	Computer Science	48	26	54.17	22	45.83	4	8.33	22	45.83
13.1202	Elementary Education GR 1-5	15	10	66.67	7	46.67	3	20.00	5	33.33
13.1203	Mid Sch Ed & Spec Ed M/MOD GR 4-8	3	1	33.33	1	33.33	0	0.00	2	66.67
14.0801	Civil Engineering	30	18	60.00	15	50.00	3	10.00	12	40.00
14.1001	Electrical Engineering	24	15	62.50	14	58.33	1	4.17	9	37.50
14.1901	Mechanical Engineering	60	39	65.00	35	58.33	4	6.67	21	35.00
15.0303	Electronics Engineering Technology	11	7	63.64	4	36.36	3	27.27	4	36.36
19.0101	Family & Consumer Sciences	14	10	71.43	9	64.29	1	7.14	4	28.57
23.0101	English	5	5	100.00	5	100.00	0	0.00	0	0.00
26.0101	Biology	121	83	68.60	59	48.76	24	19.83	38	31.40
27.0199	Mathematics & Physics	5	3	60.00	3	60.00	0	0.00	2	40.00
30.9999	Interdisciplinary Studies	4	4	100.00	2	50.00	2	50.00	0	0.00
40.0501	Chemistry	15	9	60.00	8	53.33	1	6.67	6	40.00
42.0101	Psychology	70	51	72.86	42	60.00	9	12.86	19	27.14
43.0104	Criminal Justice	108	71	65.74	62	57.41	9	8.33	37	34.26
44.0701	Social Work	30	21	70.00	14	46.67	7	23.33	9	30.00
45.1001	Political Science	25	20	80.00	14	56.00	6	24.00	5	20.00
45.1101	Sociology	12	6	50.00	6	50.00	0	0.00	6	50.00
50.0903	Music	35	24	68.57	19	54.29	5	14.29	11	31.43
51.0204	Speech Pathology & Audiology	6	4	66.67	3	50.00	1	16.67	2	33.33
51.2309	Therapeutic Rec & Leisure Studies	30	17	56.67	17	56.67	0	0.00	13	43.33
51.2310	Rehabilitation Services	14	12	85.71	11	78.57	1	7.14	2	14.29
51.3801	Nursing	295	199	67.46	177	60.00	22	7.46	96	32.54
52.0201	Business Management	133	87	65.41	71	53.38	16	12.03	46	34.59
52.0301	Accounting	14	10	71.43	9	64.29	1	7.14	4	28.57
52.0801	Finance	13	7	53.85	6	46.15	1	7.69	6	46.15
52.1401	Marketing	19	12	63.16	10	52.63	2	10.53	7	36.84
54.0101	History	8	7	87.50	6	75.00	1	12.50	1	12.50
	Total	1268	846	66.72	709	55.91	137	10.80	422	33.28

Source: SUBR, Office of Institutional Effectiveness, SSPS Fall 2021.

Full-Time First-Time-in-College (FTIC) Retention Rates Fall 2016-2017 FTIC Cohort through Fall 2020- 2021 FTIC Cohort Same Institution									
FTIC Cohort	Cohort (#)	Retained (#)	Retention Rate (%)						
Fall 2016 to Fall 2017	1,051	674	64.13%						
Fall 2017 to Fall 2018	1,223	783	64.02%						
Fall 2018 to Fall 2019	1,318	805	61.08%						
Fall 2019 to Fall 2020	1,305	784	60.08%						
Fall 2020 to Fall 2021	1,268	846	66.72%						

Retention Rates: 1st to 2nd Year

Source: Louisiana Board of Regents, Statewide Student Profile System, Program-ID SPSRETN.

Retention Rates: 1st to 3rd Year

Full-Time First-Time-in-College (FTIC) Retention Rates Fall 2015-2017 FTIC Cohort through Fall 2019- 2021 FTIC Cohort Same Institution									
FTIC Cohort	Cohort (#)	Retained (#)	Retention Rate (%)						
Fall 2015 to Fall 2017	1,177	583	49.537%						
Fall 2016 to Fall 2018	1,051	537	51.09%						
Fall 2017 to Fall 2019	1,223	617	50.45%						
Fall 2018 to Fall 2020	1,318	610	46.28%						
Fall 2019 to Fall 2021	1,305	666	51.03%						

Source: SUBR, Office of Institutional Effectiveness, SSPS Fall 2021 File.

Graduation Rates

Full-Time First-Time-in-College (FTIC) 6-Year Graduation Rates (150% of Normal Time) Same Institution

FTIC Cohort	Cohort (#)	Bachelor's Degree 150% Time Graduating (#)	6 -Year Graduation Rate (%)
Fall 2011	850	252	29.65%
Fall 2012	757	241	31.84%
Fall 2013	1,116	362	32.44%
Fall 2014	925	269	29.08%
Fall 2015	1,177	376	31.95%

Source: Louisiana Board of Regents, Statewide Student Profile System, Program-ID IPEDS BRGRATERPT.

Degrees Awarded

CIP Code	College/Program	Degree Abbrev	2016-17	2017-18	2018-19	2019-20	2020-21
	College of Business						
52.0201	Business Management	BS	36	46	40	32	55
52.0201	Business Administration	MBA	44	48	21	30	49
52.0301	Accounting	BS	28	44	40	31	30
52.0801	Finance	BS	7	10	8	13	12
52.1401	Marketing	BS	5	19	17	16	27
	TOTAL		120	167	126	122	173
	College of Humanities & Interdisciplinary Studies						
09.0102	Mass Communications	BS	38	31	27	29	29
13.0401	Educational Leadership	M ED	18	9	18	9	5
13.1101	School Counseling	MA	9	0	0	0	0
13.1202	Elementary Education & Special Education M/MOD	BS	10	5	10	4	4
13.1202	Elementary Education	MAT	0	3	8	0	5
13.1203	Mid Sch Ed and Special Ed M/MOD GR 4-8	BS	1	0	0	0	0
13.1312	Music Teacher Education	M ED	0	1	0	0	0
23.0101	English	BA	7	13	9	7	6
30.9999	Interdisciplinary Studies	BIS	46	41	46	40	14
50.0903	Music	BM	2	4	9	9	10
	TOTAL		131	107	127	98	73
	College of Sciences & Engineering						
11.0701	Computer Science	BS	19	14	23	28	25
11.0701	Computer Science	MS	53	35	23	21	24
13.1399	Science and Mathematics Education	PHD	5	3	4	5	1
14.0101	Engineering	ME	8	10	5	10	9
14.0801	Civil Engineering	BSCE	7	14	22	12	15
14.1001	Electrical & Electronics Engineering	BSEE	17	11	8	8	10
14.1901	Mechanical Engineering	BSME	22	19	23	18	27
15.0303	Electronics Engineering Technology (BS)	BS	4	4	3	4	4
26.0101	Biology	BS	32	31	29	34	24
26.0101	Biology	MS	5	5	12	4	10
26.1006	Environmental Toxicology	PHD	1	1	3	5	1
27.0199	Mathematics and Physics	BS	5	6	6	6	6
27.0199	Mathematics and Physics	MS	6	1	4	2	2
40.0501	Chemistry	BS	8	4	11	0	4
	TOTAL		192	158	176	157	162
	College of Agricultural, Family & Consumer Sciences						
010000	Agriculture Science	BS	9	9	12	31	20
030508	Urban Forestry	BS	6	7	6	4	4
030508	Urban Forestry	MS	3	13	6	3	5
030508	Urban Forestry	PHD	5	4	5	5	6
190101	Family and Consumer Sciences	BS	32	25	27	21	16
	TOTAL		55	58	56	64	51

Number of Degrees Awarded by College and by Discipline 2016-2017 through 2020-2021

Source: Louisiana Board of Regents, Statewide Completers System, Program-ID CMPLRACE.

CIP Code	College/Program	Degree Abbrev	2016-17	2017-18	2018-19	2019-20	2020-21
	College of Nursing & Allied Health						
42.2803	Mental Health Counseling	MA	12	25	14	12	12
51.0204	Speech Pathology and Audiology	BS	10	28	21	47	24
51.0204	Speech-Language Pathology	MS	17	27	26	19	17
51.1502	Psychiatric/ Mental Health Services Technician	MS	7	0	0	0	0
51.2309	Therapeutic Recreation & Leisure Studies	BS	17	26	25	19	20
51.2309	Therapeutic Recreation	MS	1	3	2	1	1
51.2310	Rehabilitation Services	BS	23	19	27	27	28
51.2310	Clinical Rehabilitation Counseling	MS	11	8	6	11	6
51.3801	Nursing	BSN	132	97	80	102	119
51.3805	Family Nurse	MSN	35	32	30	20	33
51.3808	Nursing	PHD	3	2	2	2	1
51.3818	Nursing Practice	DNP	3	0	5	5	6
	TOTAL		271	267	238	265	267
	Nelson Mandela College of Government & Social Sci	iences					
42.0101	Psychology	BS	54	52	47	50	33
43.0104	Criminal Justice	BS	84	73	88	68	70
43.0104	Criminal Justice	MS	27	40	35	32	30
44.0401	Public Administration	MPA	28	28	36	32	47
44.0501	Public Policy	PHD	2	4	9	5	8
44.0701	Social Work	BS	24	28	23	34	42
45.0101	Social Science	MA	12	10	7	6	7
45.1001	Political Science	BA	16	21	13	12	21
45.1101	Sociology	BS	27	29	21	13	17
54.0101	History	BA	7	5	9	7	10
	TOTAL		281	290	288	259	285
	Law Center						
22.0101	Law	JD	NA	NA	NA	NA	176
	TOTAL		NA	NA	NA	NA	176
	UNIVERSITY (SUBR and SULC)						
	TOTAL		1,043	1,047	1,011	965	1,187*

Number of Degrees Awarded by College and by Discipline 2016-2017 through 2020-2021 (Cont.)

Source: Louisiana Board of Regents, Statewide Completers System, Program-ID CMPLRACE. Note: * Since 2020-2021 Academic Year, SUBR and SULC are reported completers jointly to the Louisiana Board of Regents.

		Black White				Other				
Degree Level	Total	Male	Female	Total	Male	Female	Total	Male	Female	Total
Baccalaureate	726	209	467	676	7	13	20	12	18	30
Masters	262	60	157	217	8	12	20	14	11	25
Doctoral	17	4	10	14	0	1	1	0	2	2
Professional	182	40	77	117	29	17	46	10	9	19
Totals	1,187	313	711	1,024	44	43	87	36	40	76

Number of Degrees Awarded by Level, Race, and Gender, 2020-2021

Source: Louisiana Board of Regents, Statewide Completers System, Program-ID CMPLRASX.

Number of Degrees Awarded by Louisiana Residents, Out-of-State, and International 2020-2021

		Louisiana			Out of State			International		
Degree Level	Total	Male	Female	Total	Male	Female	Total	Male	Female	Total
Baccalaureate	726	177	383	560	49	112	161	2	3	5
Masters	262	50	145	195	9	27	36	23	8	31
Doctoral	17	2	6	8	0	3	3	2	4	6
Professional	182	63	62	125	16	40	56	0	1	1
Totals	1,187	292	596	888	74	182	256	27	16	43

Source: Louisiana Board of Regents, Statewide Completers System, Program-ID CMPLRASX.

Year	Baccalaureate	Post Bach. Certificate	Master's	Doctorate	Professional	Total
2016-17	735	0	296	16	3	1,050
2017-18	736	0	297	14	0	1,047
2018-19	730	0	253	23	5	1,011
2019-20	726	0	212	22	5	965
2020-21	726	0	262	17	182	1,187

Source: Louisiana Board of Regents, Statewide Completers System, Program-ID CMPLRASX.

SUBR Instructional Staff – Full-time and Part-time

						Ne	ot on Ten	ure Track*			
		Tenured		On Tenure Track		Multi-ye Contra		Annı Contr		Total	
Rank	Gender	Number	%	Number	%	Number	%	Number	%	Number	%
Professor	Male	42	76.36	2	66.67	0	0	0	0.00	44	74.58
	Female	13	23.64	1	33.33	0	0	1	100.0	15	25.42
	Total	55	100.0	3	100.0	0	0	1	100.0	59	100.0
Associate Professor	Male	14	66.67	5	31.25	0	0	9	69.32	28	56.00
	Female	7	33.33	11	68.75	0	0	4	30.77	22	44.00
	Total	21	100.0	16	100.0	0	0	13	100.0	50	100.0
Assistant Professor	Male	2	28.57	25	39.68	0	0	10	31.25	37	36.27
	Female	5	71.43	38	60.32	0	0	22	68.75	65	63.73
	Total	7	100.0	63	100.0	0	0	32	100.	102	100.0
Instructor	Male	0	0	0	0	0	0	1	50.00	1	50.00
	Female	0	0	0	0	0	0	1	50.00	1	50.00
	Total	0	0	0	0	0	0	2	100.0	2	100.0
Lecturer	Male	0	0	0	0	0	0	0	0	0	0
	Female	0	0	0	0	0	0	0	0	0	0
	Total	0	0	0	0	0	0	0	0	0	0
	Male	58	69.88	32	39.02	0	0	20	41.67	110	51.64
	Female	25	30.12	50	60.98	0	0	28	58.33	103	48.36
TOTAL		83	100.0	82	100.0	0	0	48	100.0	213	100.0

Full-time Instructional Staff with Faculty Status by Rank and Gender, 2021-2022

Source: SUBR, Office of Human Resources, IPEDS 2021-2022.

Notice: * There are no number of "Less-Than-Annual Contract" and "Indefinite Duration Contract" Instructional Staff, therefore, they are not included.

SUBR Instructional Staff – Full-time and Part-time (Cont.)

		On [–] Tenure Track		Without Faculty				
Gender	Tenured		Multi-year	Annual contract	Less-than annual contract	Indefinite duration (continuing or at-will)	Status	Total
Male	58	32	0	20	0	0	39	149
Female	25	50	0	28	0	0	64	167
Total	83	82	0	48	0	0	103	316

Number of Full-time Instructional Staff with and without Faculty Status by Gender, 2021-2022

Source: SUBR, Office of Human Resources, IPEDS 2021-2022.

Instructional Staff by Race and Gender, Full-time and Part-time, 2021-2022

	Male				Female				Total				
	Full-time		Part	Part-time		Full-time		Part-time		Full-time		Part-time	
Race	N⁰	%	Nº	%	N⁰	%	NՉ	%	NՉ	%	N⁰	%	
Nonresident Alien	0	0.00	0	0.00	0	0.00	0	0.00	0	0.00	0	0.00	
Hispanic/Latino	5	3.36	0	0.00	2	1.20	1	0.95	7	2.22	1	0.65	
American Indian or Alaska Native	2	1.34	0	0.00	1	0.60	0	0.00	3	0.95	0	0.00	
Asian	25	16.78	3	6.12	8	4.79	4	3.81	33	10.44	7	4.55	
Black or African American	95	63.76	40	81.63	139	82.23	83	79.05	234	74.05	123	79.87	
Native Hawaiian or Other Pacific Islander	0	0.00	1	2.04	0	0.00	0	0.00	0	0.00	1	0.65	
White	22	14.77	5	10.20	17	10.18	17	16.19	39	12.34	22	14.29	
Two or more races	0	0.00	0	0.00	0	0.00	0	0.00	0	0.00	0	0.00	
Race and ethnicity unknown	0	0.00	0	0.00	0	0.00	0	0.00	0	0.00	0	0.00	
Total	149	100.0	49	100.0	167	100.0	105	100.0	316	100.0	154	100.0	

Source: SUBR, Office of Human Resources, IPEDS 2021-2022.

Residential Housing

		Fall 2020		Spring 2021			Fall 2021		Spring 2022	
Residence Hall	Normal Capacity	Number Housed	Percent	Number Housed	Percent	Normal Capacity	Number Housed	Percent	Number Housed	Percent
Boley Hall Dormitory	175	81	46.3%	169	84.5%	125	85	68.0%	96	76.8%
Camille S Shade Hall	359	180	50.1%	345	93.8%	359	284	79.1%	307	85.5%
Grandison Dormitory	94	66	70.2%	91	92.9%	94	71	75.5%	79	84.0%
Horace G White Hall	66	40	60.6%	65	90.3%	66	52	78.8%	56	84.8%
Palisades Apt 1 BR	999	16	1.6%	25	2.5%	999	10	1.0%	14	1.4%
Palisades Apt 2 BR	999	28	2.8%	48	4.8%	999	26	2.6%	43	4.3%
Palisades Apt 4 BR	999	109	10.9%	117	11.7%	999	54	5.4%	52	5.2%
Samuella V Totty Hall	376	224	59.6%	363	96.5%	367	318	86.6%	325	88.6%
Ulysses S Jones Hall	367	206	56.1%	332	88.3%	367	308	83.9%	330	89.9%
University Apt 1 BR	6	2	33.3%	3	50.0%	6	4	66.7%	6	100.0%
University Apt 2 BR	136	65	47.8%	89	65.4%	136	104	76.5%	115	84.6%
University Apt 4 BR	400	221	55.3%	286	71.5%	400	332	83.0%	364	91.0%
Wallace L Bradford	113	42	37.2%	106	98.1%	105	82	78.1%	94	89.5%
William E Reed Hall	66	31	47.0%	67	93.1%	66	44	66.7%	55	83.3%
Total Capacity	5,155	1,311	25.4%	1,509	29.3%	5,088	1,774	34.9%	1,936	38.1%

Residential Housing Summary, Fall 2020 through Spring 2022

Source: SUBR, Office of Residential Housing.

01 02	NAAB - National Architectural Accrediting Board, Inc.
02	- · · · · · · · · · · · · · · · · · · ·
	NASAD - National Association of Schools of Art and Design
03	AACSB - Association to Advance Collegiate Schools of Business
04	ACS - American Chemical Society
05	ADA - American Dental Association
06	ACEND - Accreditation Council for Education in Nutrition and Dietetics
07	ABET - Accreditation Board for Engineering and Technology
08	SAF - Society of American Foresters
09	CEPH - Council on Education for Public Health
10	PAB - Planning Accreditation Board
11	AAFCS - American Association of Family and Consumer Sciences
13	ATMAE - Association of Technology, Management, and Applied Engineering
14	ACEJMC - Accrediting Council on Education in Journalism and Mass Communication
15	ASLA - American Society of Landscape Architects
16	ABA - American Bar Association
17	AALS - Association of American Law Schools
18	ALA - American Library Association
19	NASPAA - National Association of Schools of Public Affairs and Administration
21	NASM - National Association of Schools of Music
22	NLNAC - National League for Nursing Accrediting Commission
23	ABAI - Association for Behavior Analysis International
25	ACPE - American Foundation for Pharmaceutical Education
26	APMA - American Podiatric Medical Association
27	APA - American Psychological Association
28	CORE - Council on Rehabilitation Education
29	CSWE - Council on Social Work Education
2A	CCNE - Commission on Collegiate Nursing Education
30	ASHA - American Speech-Language-Hearing Association
31	NCATE - National Council for Accreditation of Teacher Education
33	AVMA - American Veterinary Medical Association
35	CS - Computing Science Accreditation Board
36	ACFEFAC - American Culinary Federation
39	ACCE - American Council for Construction Education
41	LCME - Liaison Committee on Medical Education
42	ABSFE - American Board of Funeral Service Education
43	CAHME - Commission on Accreditation of Healthcare Management
45	CIDA - Council for Interior Design (Formerly FIDER)
46	AABI - Aviation Accreditation Board International
47	FAA - Federal Aviation Administration (Air Agency Certification)
48	COAMFTE - Commission on Accreditation for Marriage and Family Therapy Education
50	CAPTE - Commission on Accreditation in Physical Therapy Education

Appendix A. Louisiana Board of Regents: List of Approved Program Accrediting Agencies

Code Agency Frank 51 NASD - National Association of Schools of Dance 52 AANA - Council on Accreditation of Nurse Anesthesia Educational Programs 53 NAST - National Association of Schools of Theatre 54 ACBSP - Association of Collegiate Business Schools and Programs 57 NEHSPAC - National Environmental Health Sciences and Protection Accreditation Council 58 NRPA - National Recreation and Park Association 59 CACREP - Council for Accreditation of Counseling and Related Educational Programs 60 COA - Commission on Opticianry Accreditation 61 CAMPEP - Commission on Accreditation of Medical Physics Education Programs 64 ASHP - American Society of Health System-Pharmacists 65 COMTA - Commission on Massage Therapy Accreditation 66 SABPAC - SOPHE-AAHE Baccalaureate Program Approval Committee (Health Education) 67 NATEF - National Automotive Technicians Education Foundation 68 HVAC - Excellence (Heating, Ventilation, Air Conditioning, Refrigeration credentialing) 69 EETC - Equipment and Engine Training Council 64 AAMA - American Association of Medical Assistants 68 CAHIIM - Commission on Accreditation	
 53 NAST - National Association of Schools of Theatre 54 ACBSP - Association of Collegiate Business Schools and Programs 57 NEHSPAC - National Environmental Health Sciences and Protection Accreditation Council 58 NRPA - National Recreation and Park Association 59 CACREP - Council for Accreditation of Counseling and Related Educational Programs 60 COA - Commission on Opticianry Accreditation 61 CAMPEP - Commission on Accreditation of Medical Physics Education Programs 64 ASHP - American Society of Health System-Pharmacists 65 COMTA - Commission on Massage Therapy Accreditation 66 SABPAC - SOPHE-AAHE Baccalaureate Program Approval Committee (Health Education) 67 NATEF - National Automotive Technicians Education Foundation 68 HVAC - Excellence (Heating, Ventilation, Air Conditioning, Refrigeration credentialing) 69 EETC - Equipment and Engine Training Council 6A AAMA - American Association of Medical Assistants 6B CAHIIM - Commission on Accreditation for Health Informatics and Information Management Education 6C AOTA - American Occupational Therapy Association 6D COARC - Commission on Accrediting Agency for Clinical Laboratory Sciences 6F JRC-CVT - Joint Review Committee on Education in Diagnostic Medical Sonography 61 CAAHEP - Joint Review Committee on Educational Programs for the EMT-Paramedic 63 JRC-NMT - Joint Review Committee on Educational Programs in Nuclear Medicine Technology 64 MEAC - Midwifery Education Accreditation Council 	
54 ACBSP - Association of Collegiate Business Schools and Programs 57 NEHSPAC - National Environmental Health Sciences and Protection Accreditation Council 58 NRPA - National Recreation and Park Association 59 CACREP - Council for Accreditation of Counseling and Related Educational Programs 60 COA - Commission on Opticianry Accreditation 61 CAMPEP - Commission on Accreditation of Medical Physics Education Programs 64 ASHP - American Society of Health System-Pharmacists 65 COMTA - Commission on Massage Therapy Accreditation 66 SABPAC - SOPHE-AAHE Baccalaureate Program Approval Committee (Health Education) 67 NATEF - National Automotive Technicians Education Foundation 68 HVAC - Excellence (Heating, Ventilation, Air Conditioning, Refrigeration credentialing) 69 EETC - Equipment and Engine Training Council 6A AAMA - American Association of Medical Assistants 6B CAHIIM - Commission on Accreditation for Health Informatics and Information Management Education 6C AOTA - American Occupational Therapy Association 6D COARC - Commission on Accreditation for Respiratory Care 6E NAACLS - National Accrediting Agency for Clinical Laboratory Sciences 6F JRC-CVT - J	
 57 NEHSPAC - National Environmental Health Sciences and Protection Accreditation Council 58 NRPA - National Recreation and Park Association 59 CACREP - Council for Accreditation of Counseling and Related Educational Programs 60 COA - Commission on Opticianry Accreditation 61 CAMPEP - Commission on Accreditation of Medical Physics Education Programs 64 ASHP - American Society of Health System-Pharmacists 65 COMTA - Commission on Massage Therapy Accreditation 66 SABPAC - SOPHE-AAHE Baccalaureate Program Approval Committee (Health Education) 67 NATEF - National Automotive Technicians Education Foundation 68 HVAC - Excellence (Heating, Ventilation, Air Conditioning, Refrigeration credentialing) 69 EETC - Equipment and Engine Training Council 6A AAMA - American Association of Medical Assistants 6B CAHIIM - Commission on Accreditation for Health Informatics and Information Management Education 6C OARC - Commission on Accreditation for Respiratory Care 6E NAACLS - National Accrediting Agency for Clinical Laboratory Sciences 6F JRC-CVT - Joint Review Committee on Education in Diagnostic Medical Sonography 61 CAAHEP - Joint Review Committee on Educational Programs for the EMT-Paramedic 63 JRC-NMT - Joint Review Committee on Educational Programs in Nuclear Medicine Technology 66 MEAC - Midwifery Education Accreditation Council 	
58 NRPA - National Recreation and Park Association 59 CACREP - Council for Accreditation of Counseling and Related Educational Programs 60 COA - Commission on Opticianry Accreditation 61 CAMPEP - Commission on Accreditation of Medical Physics Education Programs 64 ASHP - American Society of Health System-Pharmacists 65 COMTA - Commission on Massage Therapy Accreditation 66 SABPAC - SOPHE-AAHE Baccalaureate Program Approval Committee (Health Education) 67 NATEF - National Automotive Technicians Education Foundation 68 HVAC - Excellence (Heating, Ventilation, Air Conditioning, Refrigeration credentialing) 69 EETC - Equipment and Engine Training Council 6A AAMA - American Association of Medical Assistants 6B CAHIIM - Commission on Accreditation for Health Informatics and Information Management Education 6C AOTA - American Occupational Therapy Association 6D COARC - Commission on Accreditation for Respiratory Care 6E NAACLS - National Accrediting Agency for Clinical Laboratory Sciences 6F JRC-CVT - Joint Review Committee on Education in Cardiovascular Technology 6G JRC-NMT - Joint Review Committee on Educational Programs for the EMT-Paramedic 6J JRC-NMT	
59CACREP - Council for Accreditation of Counseling and Related Educational Programs60COA - Commission on Opticianry Accreditation61CAMPEP - Commission on Accreditation of Medical Physics Education Programs64ASHP - American Society of Health System-Pharmacists65COMTA - Commission on Massage Therapy Accreditation66SABPAC - SOPHE-AAHE Baccalaureate Program Approval Committee (Health Education)67NATEF - National Automotive Technicians Education Foundation68HVAC - Excellence (Heating, Ventilation, Air Conditioning, Refrigeration credentialing)69EETC - Equipment and Engine Training Council6AAAMA - American Association of Medical Assistants6BCAHIIM - Commission on Accreditation for Health Informatics and Information Management Education6CAOTA - American Occupational Therapy Association6DCOARC - Commission on Accreditation for Respiratory Care6ENAACLS - National Accrediting Agency for Clinical Laboratory Sciences6FJRC-CVT - Joint Review Committee on Education in Diagnostic Medical Sonography61CAAHEP - Joint Review Committee on Educational Programs for the EMT-Paramedic63JRC-NMT - Joint Review Committee on Educational Programs in Nuclear Medicine Technology64MEAC - Midwifery Education Accreditation Council	
60COA - Commission on Opticianry Accreditation61CAMPEP - Commission on Accreditation of Medical Physics Education Programs64ASHP - American Society of Health System-Pharmacists65COMTA - Commission on Massage Therapy Accreditation66SABPAC - SOPHE-AAHE Baccalaureate Program Approval Committee (Health Education)67NATEF - National Automotive Technicians Education Foundation68HVAC - Excellence (Heating, Ventilation, Air Conditioning, Refrigeration credentialing)69EETC - Equipment and Engine Training Council6AAAMA - American Association of Medical Assistants6BCAHIIM - Commission on Accreditation for Health Informatics and Information Management Education6CAOTA - American Occupational Therapy Association6DCOARC - Commission on Accreditation for Respiratory Care6ENAACLS - National Accrediting Agency for Clinical Laboratory Sciences6FJRC-CVT - Joint Review Committee on Education in Cardiovascular Technology6GJRC-DMS - Joint Review Committee on Education al Programs for the EMT-Paramedic6JJRC-NMT - Joint Review Committee on Educational Programs in Nuclear Medicine Technology6KMEAC - Midwifery Education Accreditation Council	
61CAMPEP - Commission on Accreditation of Medical Physics Education Programs64ASHP - American Society of Health System-Pharmacists65COMTA - Commission on Massage Therapy Accreditation66SABPAC - SOPHE-AAHE Baccalaureate Program Approval Committee (Health Education)67NATEF - National Automotive Technicians Education Foundation68HVAC - Excellence (Heating, Ventilation, Air Conditioning, Refrigeration credentialing)69EETC - Equipment and Engine Training Council6AAAMA - American Association of Medical Assistants6BCAHIIM - Commission on Accreditation for Health Informatics and Information Management Education6CAOTA - American Occupational Therapy Association6DCOARC - Commission on Accreditation for Respiratory Care6ENAACLS - National Accrediting Agency for Clinical Laboratory Sciences6FJRC-CVT - Joint Review Committee on Education in Diagnostic Medical Sonography61CAAHEP - Joint Review Committee on Educational Programs for the EMT-Paramedic63JRC-NMT - Joint Review Committee on Educational Programs in Nuclear Medicine Technology66MEAC - Midwifery Education Accreditation Council	
64ASHP - American Society of Health System-Pharmacists65COMTA - Commission on Massage Therapy Accreditation66SABPAC - SOPHE-AAHE Baccalaureate Program Approval Committee (Health Education)67NATEF - National Automotive Technicians Education Foundation68HVAC - Excellence (Heating, Ventilation, Air Conditioning, Refrigeration credentialing)69EETC - Equipment and Engine Training Council6AAAMA - American Association of Medical Assistants6BCAHIIM - Commission on Accreditation for Health Informatics and Information Management Education6CAOTA - American Occupational Therapy Association6DCOARC - Commission on Accreditation for Respiratory Care6ENAACLS - National Accrediting Agency for Clinical Laboratory Sciences6FJRC-CVT - Joint Review Committee on Education in Diagnostic Medical Sonography61CAAHEP - Joint Review Committee on Educational Programs for the EMT-Paramedic63JRC-NMT - Joint Review Committee on Educational Programs in Nuclear Medicine Technology66MEAC - Midwifery Education Accreditation Council	
 65 COMTA - Commission on Massage Therapy Accreditation 66 SABPAC - SOPHE-AAHE Baccalaureate Program Approval Committee (Health Education) 67 NATEF - National Automotive Technicians Education Foundation 68 HVAC - Excellence (Heating, Ventilation, Air Conditioning, Refrigeration credentialing) 69 EETC - Equipment and Engine Training Council 6A AAMA - American Association of Medical Assistants 6B CAHIIM - Commission on Accreditation for Health Informatics and Information Management Education 6C AOTA - American Occupational Therapy Association 6D COARC - Commission on Accreditation for Respiratory Care 6E NAACLS - National Accrediting Agency for Clinical Laboratory Sciences 6F JRC-CVT - Joint Review Committee on Education in Diagnostic Medical Sonography 61 CAAHEP - Joint Review Committee on Educational Programs for the EMT-Paramedic 63 JRC-NMT - Joint Review Committee on Educational Programs in Nuclear Medicine Technology 64 MEAC - Midwifery Education Accreditation Council 	
 66 SABPAC - SOPHE-AAHE Baccalaureate Program Approval Committee (Health Education) 67 NATEF - National Automotive Technicians Education Foundation 68 HVAC - Excellence (Heating, Ventilation, Air Conditioning, Refrigeration credentialing) 69 EETC - Equipment and Engine Training Council 6A AAMA - American Association of Medical Assistants 6B CAHIIM - Commission on Accreditation for Health Informatics and Information Management Education 6C AOTA - American Occupational Therapy Association 6D COARC - Commission on Accreditation for Respiratory Care 6E NAACLS - National Accrediting Agency for Clinical Laboratory Sciences 6F JRC-CVT - Joint Review Committee on Education in Diagnostic Medical Sonography 6I CAAHEP - Joint Review Committee on Educational Programs for the EMT-Paramedic 6J JRC-NMT - Joint Review Committee on Educational Programs in Nuclear Medicine Technology 6K MEAC - Midwifery Education Accreditation Council 	
 67 NATEF - National Automotive Technicians Education Foundation 68 HVAC - Excellence (Heating, Ventilation, Air Conditioning, Refrigeration credentialing) 69 EETC - Equipment and Engine Training Council 6A AAMA - American Association of Medical Assistants 6B CAHIIM - Commission on Accreditation for Health Informatics and Information Management Education 6C AOTA - American Occupational Therapy Association 6D COARC - Commission on Accreditation for Respiratory Care 6E NAACLS - National Accrediting Agency for Clinical Laboratory Sciences 6F JRC-CVT - Joint Review Committee on Education in Diagnostic Medical Sonography 6I CAAHEP - Joint Review Committee on Educational Programs for the EMT-Paramedic 6J JRC-NMT - Joint Review Committee on Educational Programs in Nuclear Medicine Technology 6K MEAC - Midwifery Education Accreditation Council 	
 68 HVAC - Excellence (Heating, Ventilation, Air Conditioning, Refrigeration credentialing) 69 EETC - Equipment and Engine Training Council 6A AAMA - American Association of Medical Assistants 6B CAHIIM - Commission on Accreditation for Health Informatics and Information Management Education 6C AOTA - American Occupational Therapy Association 6D COARC - Commission on Accreditation for Respiratory Care 6E NAACLS - National Accrediting Agency for Clinical Laboratory Sciences 6F JRC-CVT - Joint Review Committee on Education in Cardiovascular Technology 6G JRC-DMS - Joint Review Committee on Education in Diagnostic Medical Sonography 61 CAAHEP - Joint Review Committee on Educational Programs for the EMT-Paramedic 63 JRC-NMT - Joint Review Committee on Educational Programs in Nuclear Medicine Technology 64 MEAC - Midwifery Education Accreditation Council 	
 69 EETC - Equipment and Engine Training Council 6A AAMA - American Association of Medical Assistants 6B CAHIIM - Commission on Accreditation for Health Informatics and Information Management Education 6C AOTA - American Occupational Therapy Association 6D COARC - Commission on Accreditation for Respiratory Care 6E NAACLS - National Accrediting Agency for Clinical Laboratory Sciences 6F JRC-CVT - Joint Review Committee on Education in Cardiovascular Technology 6G JRC-DMS - Joint Review Committee on Education in Diagnostic Medical Sonography 6I CAAHEP - Joint Review Committee on Educational Programs for the EMT-Paramedic 6J JRC-NMT - Joint Review Committee on Educational Programs in Nuclear Medicine Technology 6K MEAC - Midwifery Education Accreditation Council 	
 6A AAMA - American Association of Medical Assistants 6B CAHIIM - Commission on Accreditation for Health Informatics and Information Management Education 6C AOTA - American Occupational Therapy Association 6D COARC - Commission on Accreditation for Respiratory Care 6E NAACLS - National Accrediting Agency for Clinical Laboratory Sciences 6F JRC-CVT - Joint Review Committee on Education in Cardiovascular Technology 6G JRC-DMS - Joint Review Committee on Education in Diagnostic Medical Sonography 6I CAAHEP - Joint Review Committee on Educational Programs for the EMT-Paramedic 6J JRC-NMT - Joint Review Committee on Educational Programs in Nuclear Medicine Technology 6K MEAC - Midwifery Education Accreditation Council 	
6BCAHIIM - Commission on Accreditation for Health Informatics and Information Management Education6CAOTA - American Occupational Therapy Association6DCOARC - Commission on Accreditation for Respiratory Care6ENAACLS - National Accrediting Agency for Clinical Laboratory Sciences6FJRC-CVT - Joint Review Committee on Education in Cardiovascular Technology6GJRC-DMS - Joint Review Committee on Education in Diagnostic Medical Sonography6ICAAHEP - Joint Review Committee on Educational Programs for the EMT-Paramedic6JJRC-NMT - Joint Review Committee on Educational Programs in Nuclear Medicine Technology6KMEAC - Midwifery Education Accreditation Council	
 6C AOTA - American Occupational Therapy Association 6D COARC - Commission on Accreditation for Respiratory Care 6E NAACLS - National Accrediting Agency for Clinical Laboratory Sciences 6F JRC-CVT - Joint Review Committee on Education in Cardiovascular Technology 6G JRC-DMS - Joint Review Committee on Education in Diagnostic Medical Sonography 6I CAAHEP - Joint Review Committee on Educational Programs for the EMT-Paramedic 6J JRC-NMT - Joint Review Committee on Educational Programs in Nuclear Medicine Technology 6K MEAC - Midwifery Education Accreditation Council 	
6DCOARC - Commission on Accreditation for Respiratory Care6ENAACLS - National Accrediting Agency for Clinical Laboratory Sciences6FJRC-CVT - Joint Review Committee on Education in Cardiovascular Technology6GJRC-DMS - Joint Review Committee on Education in Diagnostic Medical Sonography6ICAAHEP - Joint Review Committee on Educational Programs for the EMT-Paramedic6JJRC-NMT - Joint Review Committee on Educational Programs in Nuclear Medicine Technology6KMEAC - Midwifery Education Accreditation Council	
 6E NAACLS - National Accrediting Agency for Clinical Laboratory Sciences 6F JRC-CVT - Joint Review Committee on Education in Cardiovascular Technology 6G JRC-DMS - Joint Review Committee on Education in Diagnostic Medical Sonography 6I CAAHEP - Joint Review Committee on Educational Programs for the EMT-Paramedic 6J JRC-NMT - Joint Review Committee on Educational Programs in Nuclear Medicine Technology 6K MEAC - Midwifery Education Accreditation Council 	
 6F JRC-CVT - Joint Review Committee on Education in Cardiovascular Technology 6G JRC-DMS - Joint Review Committee on Education in Diagnostic Medical Sonography 6I CAAHEP - Joint Review Committee on Educational Programs for the EMT-Paramedic 6J JRC-NMT - Joint Review Committee on Educational Programs in Nuclear Medicine Technology 6K MEAC - Midwifery Education Accreditation Council 	
 6G JRC-DMS - Joint Review Committee on Education in Diagnostic Medical Sonography 6I CAAHEP - Joint Review Committee on Educational Programs for the EMT-Paramedic 6J JRC-NMT - Joint Review Committee on Educational Programs in Nuclear Medicine Technology 6K MEAC - Midwifery Education Accreditation Council 	
 6I CAAHEP - Joint Review Committee on Educational Programs for the EMT-Paramedic 6J JRC-NMT - Joint Review Committee on Educational Programs in Nuclear Medicine Technology 6K MEAC - Midwifery Education Accreditation Council 	
 6J JRC-NMT - Joint Review Committee on Educational Programs in Nuclear Medicine Technology 6K MEAC - Midwifery Education Accreditation Council 	
6K MEAC - Midwifery Education Accreditation Council	
6L NAB - National Association of Long Term Care Administration Board	
6M ARC-PA - Accreditation Review Committee on Education for the Physician Assistant	
6N ARC-STSA - Accreditation Review Committee on Education in Surgical Technology	
6R JRCERT - Joint Review Committee on Education in Radiologic Technology	
6T CYTO - Cytotechnology Program Review Committee, American Society of Cytopathology	
6V CAATE - Commission on Accreditation of Athletic Training Education	
6X COAPSG - Committee on Accreditation for Polysomnographic Technologist Education	
6Y COAES - Committee on Accreditation for the Exercise Sciences	
71 NAEYC - National Association for the Education of Young Children	
72 COSMA - Commission on Sport Management Accreditation	
73 ASEL- Academy of Strategic & Entrepreneurial Leadership	
74 ACJS - Academy of Criminal Justice (Certification)	
99 Other, Not Approved By BOR	
NA Not Available	

